

#### IPv6 Implementation fundamentals for ISPs

NANOG47 / ARIN XXIV Dearborn, MI

Aaron Hughes, 6connect, Inc.

**Unifying Internet Infrastructure** 

www.6connect.net

Tuesday, October 20, 2009



#### AGENDA

- Obtain an IPv6 allocation
- My first IPv6 packets
- Dual stacking the backbone
- OSPFv3 implementation (IS-IS if you want)
- IPv6 iBGP implementation
- IPv6 eBGP implementation
- IPv6 peering
- Extending dual stack from the backbone
- IPv6 for your customers



#### AUDIENCE

#### Successful IPv6 implementation requires:

#### + ARIN

- × Supporting policies
- × Allocations / Assignments
- × Decision influencers

+ NANOG
 × Designers / Architects
 × Implementors
 × Operators



#### **REMEMBER YOUR ROLE!**

- Attending and participating is not enough. We must influence our respective companies to make good decisions about future viability. This includes the decision to implement IPv6.
- Typically Strategy / Revenue generation / P&L / BisDev / Marketing / Customer demand drives product.
- IPv6 decisions based on survivability + costs \$'s
- Business justification -> another presentation.



#### **IPV6 OBJECTIONS....**

#### Dispel the myths!

- + Obtaining IPv6 space from my RIR is hard
- + My transit providers don't support IPv6 yet
- + No BGP multihoming
- + Lack of general support
- + IPv6 is hard to implement
- + Existing infrastructure doesn't support IPv6
   × This one is harder to address, but better plan now!
   × Question of \_when\_ not \_if\_



### **OBTAINING AN ALLOCATION IS HARD!**

- Lots of coverage on this topic..
- https://www.arin.net/resources/templates/v6-isp.txt
- Dear RIR,
- I am *planning* on assigning IPv6 space to 200 customers in the coming five years.
- Dear LIR,
- [ARIN-20090507.2451] IPV6 REQUEST -- APPROVED

From: hostmaster@arin.net

#### Subject: Re: [Ops] [ARIN-20090507.2451] IPV6 REQUEST - APPROVED

Date: June 5, 2009 2:30:38 PM PDT

To: Aaron Hughes

Cc: ops@6connect.net

-----BEGIN PGP SIGNED MESSAGE-----Hash: SHA1

Hello-

Your request for network addresses has been completed.

Below is the network which will be visible in ARIN's WHOIS tomorrow :

OrgName: 6connect, Inc. OrgID: CONNE-81 Address: 1743 Park Ave. Address: Suite 130 City: San Jose StateProv: CA PostalCode: 95126 Country: US

OrgTechHandle: 6CONN-ARIN OrgTechName: 6connect Operations OrgTechPhone: +1-408-329-6901 OrgTechEmail: ops@6connect.net



#### WHERE ARE WE?

- Obtain an IPv6 allocation
- My first IPv6 packets
- Dual stacking the backbone
- OSPFv3 implementation
- IPv6 iBGP implementation
- IPv6 eBGP implementation
- IPv6 peering
- Extending dual stack from the backbone
- IPv6 for your customers



#### No need to cry, let's just route around them.





#### IPV6 TRANSIT IS FREE! (right now...)



## HURRICANE ELECTRIC

Exchange Name	IP Address	Speed
AMS-IX	2001:7f8:1::a500:6939:1	10000
BigApe	2001:458:26:2::500	100
CoreSite - Any2 California	2001:504:13::1a	10000
DE-CIX	2001:7f8::1b1b:0:1	10000
Equinix Ashburn	2001:504:0:2::6939:1	10000
Equinix Chicago	2001:504:0:4::6939:1	10000
Equinix Dallas	2001:504:0:5::6939:1	10000
Equinix Hong Kong	2001:de8:7::6939:1	10000
Equinix Los Angeles	2001:504:0:3::6939:1	10000
Equinix Newark	2001:504:0:6::6939:1	10000
Equinix San Jose	2001:504:0:1::6939:2	20000
Equinix San Jose	2001:504:0:1::6939:1	20000
Equinix Tokyo	2001:de8:5::6939:1	10000
Equinix Zurich	2001:7f8:c:8235:194:42:48:80	10000
HKIX	2001:7fa:0:1::ca28:a19e	1000
KleyReX	2001:7f8:33::A100:6939:1	1000
LAIIX	2001:504:a::a500:6939:1	1000
LINX Brocade LAN	2001:7f8:4:0::1b1b:1	10000

LONAP	2001:7f8:17::1b1b:1	1000
NetNod Stockholm	2001:7f8:d:fe::187	20000
NetNod Stockholm	2001:7f8:d:fb::187	20000
NetNod Stockholm	2001:7f8:d:ff::187	20000
NL-IX	2001:7f8:13::a500:6939:1	1000
NOTA	2001:478:124::176	10000
NYIIX	2001:504:1::a500:6939:1	10000
PAIX New York	2001:504:f::39	10000
PAIX Palo Alto	2001:504:d::10	10000
PaNAP	2001:860:0:6::6939:1	10000
SIX	2001:478:180::40	10000
SOL-IX	2001:7f8:21:10::101	1000
SOL-IX	2001:7f8:21:9::101	1000
STHIX	2001:7f8:3e::a500:0:6939:1	1000
Telx Atlanta	2001:478:132::75	10000
TorIX	2001:478:245:1::112	10000

30 IPv6 locations as of Sept 25th, 2009 10

Tuesday, October 20, 2009



a BroadbandONE company

6	connect

2001:504:A::A501:9151:1	10000 1000 10000
2001:504:A::A501:9151:1	
	10000
2001:504:13:0:0:0:0:B	10000
2001:7F8::4ACF:0:1	10000
2001:504:0:2:0:1:9151:1	20000
2001:504:0:4:0:1:9151:1	10000
2001:504:0:5:0:1:9151:1	10000
2001:504:0:3:0:1:9151:1	10000
2001:504:0:6:0:1:9151:1	10000
2001:504:0:1:0:1:9151:1	10000
2001:7F8:4::4ACF:1	10000
2001:7F8:17::4ACF:1	1000
2607:F388:0:2200::3	1000
2001:478:124::167	10000
2001:504:1::a501:9151:1	10000
2001:504:10::15	10000
2001:504:F::9151:1	10000
2001:504:D::9151:1	10000
2001:504:12::25	10000
2001:504:16::4ACF	2000
2001:478:132::12	10000
2001:478:245:1::110	1000
	2001:504:0:2:0:1:9151:1 2001:504:0:4:0:1:9151:1 2001:504:0:5:0:1:9151:1 2001:504:0:6:0:1:9151:1 2001:504:0:6:0:1:9151:1 2001:504:0:1:0:1:9151:1 2001:7F8:4::4ACF:1 2001:7F8:17::4ACF:1 2001:7F8:124::167 2001:504:11::a501:9151:1 2001:504:10::15 2001:504:10::15 2001:504:10::15 2001:504:10::15 2001:504:12::25 2001:504:16::4ACF 2001:478:132::12

#### Others??

23 IPv6 locations as of Sept 25th, 2009



#### WHERE TO START?

- Existing IX locations
  - + IX provider,
    - × I am an existing customer at location X, Y, and Z.
    - × My existing IPv4 addresses are X.X.X.X, X.X.X, etc.
    - What are my IPv6 addresses for those respective locations?

You likely have already been assigned IPv6



#### **PEERING INFORMATION LIST**

- Make a list of all relevant peering information:
  - + \$My\_Company info:
  - + <a href="http://asXXXX.peeringdb.com/">http://asXXXX.peeringdb.com/</a>
  - + AS: XXXX
  - + AS-SET: ALTDB AS-COMPANY
  - + Equinix Ashburn IPv4: 206.223.115.X
  - + Equinix Ashburn IPv6 : 2001:504:0:X:XXXX:1
  - + Equinix San Jose IPv4 : 206.223.116.X

etc..

- + Equinix San Jose IPv6 : 2001:504:0:1:0:X:XXXX:1
- + PAIX Palo Alto IPv4 : 198.32.176.X
- + PAIX Palo Alto IPv6 : 2001:504:D::XXXX
- + Peering Contact : <a href="mailto:peering@domain.com">peering@domain.com</a>
- + NOC Contact : <u>support@domain.com</u>



#### **UPDATE PEERINGDB**

#### Add your IPv6 records and check the v6 box.

Navigation	Company Information					Public Peering Locations		Sector sector				
Home Page	Company Name	Company	y Inc			Public Exchange Point	ASN	IP Address			Mbit/sec	Delete
Logout	Primary ASN / IRR Record	8038	AS-6CONNECT			Constite - Any2 Calife	8038	2001:504:13::			1000	0
Your Records	Also Known As (Aliases)					CoreSite - Any2 Calife	8038	206-223-143		1	1000	0
Peering Record	Company Website URL	Intto://wo	ww.6connect.net/			Equinix Ashburn	8038	2001:504:0:2::	2		1000	
User Account	Approx Prefixes Announce	-	]			Equinix Ashburn	8038	206.223.115.			1000	0
	Network Type	1	work Service Provider) /	Backbore (1)		Equinix Los Angeles	8038	206-223-123			1000	0
Search Records Networks	Approx Traffic Levels	5-10 Cb				Equinix Los Angeles	8038	2001:504:0:3::	2		1000	0
Exchange Points	Approx Traffic Ratios	Balanced				Equinix San Jose	8038	2001:504:0:1::	2		1000	0
Facilities	Geographic Scope	North Ar	merica 0			Equinix San Jose	8038	206.223.116	_		1000	0
Common Points	Looking Glass URL (http)					PADK Palo Alto	8038	198.32.176.	_		1000	0
Suggestions	Route Server URL (teinet)					PAIX Palo Alto	8038	2001:504:D::		[1000]		0
Comments						STMIX 0	8038	206.197.187.	_		1000	0
New Exchange	Public Notes					Select Value			_	- 1		-
New Facility	Private Notes										_	Update
	Protocols Supported	Unicast IF	N4 Multicast	I IPv6 M		Private Peering Locations						aberre
Help	Peering Policy Informatie			and the second		Facility Name			ASN	SONET	Ethy Al	M Delete
FAQ	Peering Policy URL	ww.6connect.net/peerin		CoreSite Los Angeles (One Wish	hine)	(0)	23342			0 0		
Statistics	General Peering Policy	Open				Equinix Ashburn (DC1-0C4)		10	23342	0		0 0
	Multiple Locations	Preferres	d 🗊			Equinix Los Angeles (LA1)		(4)	23342	0		0 0
	Ratio Requirements	No				Equinix San Jose (SVI)		(8)	23342	M	-	0 0
	Contract Requirements	Not Req	wired			eXchange, 200 Paul		10	23342			0 0
					Update	PAIX Pale Alto		10	23342			
	Peering Contacts				Sec. and	The Main Exchange 365 Main Se	e francisco	10	23342	0		
	Role Contact Nam		Telephone	E-Mail Address	Delete	Select Value		10		0		0
	Policy a Aaron Hughe	5	831-824-4161	peering@6connet.n	0	Select value						1.
	Ops.  Support		888 хож-ховох	support@6connect.r								Update
	Tech Support		415-xxx-xxxx	network@6connect.								
	Sales Sales		868-xxx-xxxx	sales@6connect.net								
	Select 🔹											
					Update							



#### WHAT NEXT?

- We've a direct allocation
- We've IPv6 addresses for each of our IX locations
- We've made a list of info we will need to start
- We've updated peeringdb.com



#### DISCLAIMER

#### Follow your own company change process!





#### **CONFIGURING IPV6**

- Locate existing IPv4 peering interfaces
- Enable IPv6 (Cisco)
- Configure the IPv6 address on the peering int
- Test

#### First Cisco, then Juniper



#### **CONFIGURING IPV6 CONT..**

br01-1w-lax#conf t Enter configuration commands, one per line. End with CNTL/Z. br01-1w-lax(config)#ipv6 unicast-routing br01-1w-lax(config)#^Z

#### Enable IPv6 (Cisco)

br01-1w-lax#sh ip route 206.223.123.108
Routing entry for 206.223.123.0/25
Known via "connected", distance 0, metric 0 (connected, via interface)
Redistributing via ospf 23342, bgp 23342
Advertised by ospf 23342 metric-type 1 subnets
Routing Descriptor Blocks:
 \* directly connected, via Vlan204

Route metric is 0, traffic share count is 1

#### Find the v4 int

interface Vlan204
description [UL:PEERING:EQUINIX LAX] To EQX Peering
ip address 206.223.123.108 255.255.255.128
ip flow ingress
ip flow egress
load-interval 30
no mop enabled
no mop sysid
!

#### Verify existing config



#### **CONFIGURING IPV6 CONT..**

br01-1w-lax#conf t Enter configuration commands, one per line. End with CNTL/Z. br01-1w-lax(config)#int vlan 204 br01-1w-lax(config-if)#ipv6 enable br01-1w-lax(config-if)#ipv6 address 2001:504:0:3:0:2:3342:1/64 br01-1w-lax(config-if)#AZ

br01-1w-lax#ping 2001:504:0:3:0:2:3342:1
Type escape sequence to abort.
Sending 5, 100-byte ICMP Echos to 2001:504:0:3:0:2:3342:1, timeout is 2 seconds:
!!!!!
Success rate is 100 percent (5/5), round-trip min/avg/max = 0/0/0 ms
br01-1w-lax#wr
Building configuration...
Compressed configuration from 60064 bytes to 21962 bytes
[OK]

#### Configure

#### Test

#### We are passing IPv6 packets!



## ZOOM IT A LITTLE

- Enabling IPv6 unicast on the router
  - + Cisco:
    - × 'ipv6 unicast-routing'
  - + Juniper
    - × enabled by default



#### **INTERFACE CONFIG**

#### Cisco

- + interface \$interface\_name
- + ipv6 enable
- + ipv6 address 2001:1::1/64

Juniper

+ set interface \$interface\_name unit \$unit family inet6 address 2001:1::1/64;



### **REACHING ACROSS THE INTERFACE**

- Now that we have configured an interface and we know we can ping ourself, let's see if we can exchange some packets over IPv6 with the outside world.
- Finding other hosts in the subnet is no longer as simple as sending ICMP to the broadcast address. Instead IPv6 utilizes neighbor discovery.
  - Let's take the easy way out and use peeringdb.



#### **REACHING ACROSS THE INTERFACE**

Navigation	Public Exchange	ge Point De	stailed View				List of Peers at this Exchange	je Point (T	otal: 63 )		
Home Page	Common Name		Equinix Los Angeles				Peer Name	Local ASN	IP Address	IPs	Policy
Logout	Long Name		Equinix Los Ang	eles Exchange	e		Abovenet Communications Inc.	6461		1	Restrictiv
	City		Los Angeles				Advanced Video Communications	46294	206.223.123.124	1	Open
Your Records	Country			US			Akamal Technologies	20940	206.223.123.102	1	Open
Peering Record	Continental Reg	gion	North America	North America			AT&T US - AS7132	7132	206.223.123.79	1	Selective
User Account	Media Type		Ethernet			(11) (11) (11)	BandCon	26769	206.223.123.26	1	Selective
Search Records	Protocols Supp		Unicast IPv4	Multic	ast 🖯	IPv6 🖯	BitGravity, Inc.	40009	2001:504:0:3::4:9:1	2	Open
Networks	Contact Inform	and the second	http://peering.equinix.com/ support@equinix.com				2152	2001.304.0.34.3.1		Selective	
Exchange Points	Company Webs					CENIC / CaIREN		202 222 122 21	1	Open	
Facilities	Traffic Statistic					Chunghwa Telecom	9505	206.223.123.51	1		
Common Points	Technical E-Ma					Cox Communications	22773	206.223.123.42	1	Selective	
	Technical Phon	e					DALnet IRC Network	31800	206.223.123.88	1	Open
Suggestions	Policy E-Mail		support@equinit				EarthLink	4355	206.223.123.32	1	Open
Comments	Policy Phone					Equinix Corp Network	14609	206.223.123.126	1	Open	
New Exchange	<b>IP Address Bio</b>	ocks					FAT Networks, LLC	14076	206.223.123.30	1	Open
New Facility	Type	Addres	Block Reverse DNS Scan 123.0/25 Unk		Giganews	30094	206.223.123.114	1	Open		
	IPv4 Unicast	206.223					Global NAPS, GNAPS	1784	206.223.123.41	1	Open
Help	IPv6 Unicast	2001:50	4:0:3::/64	Unsupp	orted		Guam Cablevision, LLC.	3605	206.223.123.3	1	Open
FAQ	Local Facilities						Highwinds Network Group, Inc	12989	2001:504:0:3::1:2989:1	2	Selective
Statistics	Facility Name		City	Country	Participan	t Count	Hurricane Electric	6939	2001:504:0:3::6939:1	2	Open
2 M M P M S M	Equinix El Segund	(0.43)	El Segundo	US	10	in count	Hypermedia Systems	30212	206.223.123.9	1	Open
	Equinix Los Angeles (LA1)		Los Angeles	US	77		ICANN	40528	2001:504:0:3:0:4:0528:1	2	Open
	Equina Los Anges	No Local	Los Angeles	05			imeem, inc.	36119	206.223.123.53	1	Selective
							Integra Telecom	7385	2001:504:0:3::7385:1	2	Open
							Internap	22212	206.223.123.29	1	Selective
							and the first second	1 2 3 of 3 N			

#### br01-1w-lax#ping 2001:504:0:3::6939:1

Type escape sequence to abort. Sending 5, 100-byte ICMP Echos to 2001:504:0:3::6939:1, timeout is 2 seconds: !!!!! Success rate is 100 percent (5/5), round-trip min/avg/max = 0/2/4 ms



### **CONFIGURING IPV6 ON A JUNIPER**

#### Find the IPv4 interface

syntax error, expecting command>.
aaronh@br01\_eqx\_ash> show route 206.223.115.154

inet.0: 281580 destinations, 632286 routes (281580 active, 0 holddown, 0 hidden)
+ = Active Route, - = Last Active, \* = Both

206.223.115.154/32 \*[Local/0] 19w3d 08:10:51 Local via ge=1/3/0.3

#### Verify the config

```
aaronh@br01-eqx-ash> show configuration interfaces ge-1/3/0 unit 3
description "[PEER:EQX:ASH] Equinix Peering Fabric";
vlan-id 200;
family inet {
    filter {
        input all;
        output all;
    }
    address 206.223.115.154/24;
}
```

#### Configure the IPv6 address

aaronh@br01-eqx-ash# set interfaces ge-1/3/0 unit 4 family inet6 address address 2001:504:0:2::2:3342:1/64;

Tuesday, October 20, 2009



#### **CONFIGURING ON A JUNIPER CONT.**

# aaronh@br01-eqx-ash> ping 2001:504:0:2::2:3342:1 PING6(56=40+8+8 bytes) 2001:504:0:2:0:2:3342:1 --> 2001:504:0:2:0:2:3342:1 16 bytes from 2001:504:0:2:0:2:3342:1, icmp\_seq=0 hlim=64 time=0.265 ms 16 bytes from 2001:504:0:2:0:2:3342:1, icmp\_seq=1 hlim=64 time=0.144 ms 16 bytes from 2001:504:0:2:0:2:3342:1, icmp\_seq=2 hlim=64 time=0.161 ms 16 bytes from 2001:504:0:2:0:2:3342:1, icmp\_seq=3 hlim=64 time=0.171 ms

16 bytes from 2001:504:0:2:0:2:3342:1, icmp\_seq=4 hlim=64 time=0.173 ms 16 bytes from 2001:504:0:2:0:2:3342:1, icmp\_seq=5 hlim=64 time=0.172 ms 16 bytes from 2001:504:0:2:0:2:3342:1, icmp\_seq=6 hlim=64 time=0.156 ms ^C

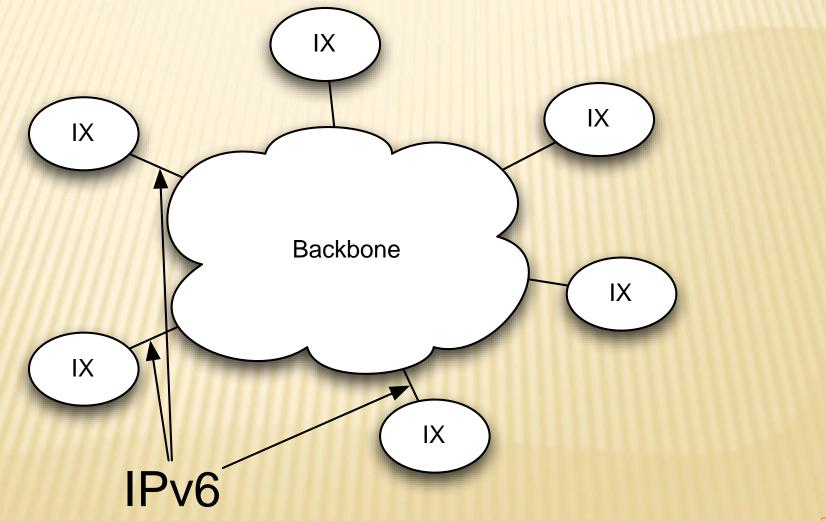
--- 2001:504:0:2::2:3342:1 ping6 statistics --7 packets transmitted, 7 packets received, 0% packet loss
round-trip min/avg/max/std-dev = 0.144/0.177/0.265/0.037 ms

#### IPv6 packets are passing!



#### WHERE ARE WE?

IPv6 addresses are configured on the IX edges





#### WHERE ARE WE?

- Obtain an IPv6 allocation
- My first IPv6 packets
- Dual stacking the backbone
- OSPFv3 implementation
- IPv6 iBGP implementation
- IPv6 eBGP implementation
- IPv6 peering
- Extending dual stack from the backbone
- IPv6 for your customers



#### **IPV6 INTERNAL ASSIGNMENTS**

- Keeping track of your peering interface address is one thing, however, keeping track of your internal assignments is an entirely different thing.
- If you have the resources to do so, write a tool to manage IPv6 DNS and assignments.
- If not?
  - + Spreadsheet?
  - + Database?
  - + DNS zone files?



## ALLOCATION AND ASSIGNMENT TOOLS If you have the resources, write a tool

Home Leads 0	pportu	nities	Accounts	Contacts	Assets	Support	Monitoring	Ticketing	Cabinets	Locations	IP	Logout
IPv4 - IPv6	Manta		Ped Is Age		ID Daned	ation Press	ann Nama	Autien Filt	an (Aussilabile	Assigned)		Dened
2607:fae0:0:0::/64	2464		0	1	in pesch					whois viewS		
2607:fae0:0:1::/64	2464		0	7			nect Available		Manager 1	NIME YIDING	WHIP:	<u>poingrain</u>
2607:fae0:0:2:/64	2464	-	0	8			T Consulting		whole via	WSWIP see	IDES	SWIP
2607:fae0:0:3::/64	2^64	-	0	7			nect Available		MINE IN	morrie 950	SOCIALS	21111
2607:fae0:0:4::/64	2*64	-	0	7			nect Available					
2607:fae0:0:5::/64	2^64	-	0	7			nect Available					
2607:fae0:0:6::/64	2*64		0	7			nect Available	and the second se				
2607:fae0:0:7::/64	2^64	-	0	7			nect Available					
2607:fae0:0:8::/64	2^64	0	0	7			nect Available					
2607:fae0:0.9::/64	2^64	0	0	7		6con	nect Available	Assign				
2607:fae0:0:a::/64	2^64	0	0	7			nect Available					
2607:fae0:0:b::/64	2^64	0	0	7			nect Available					
2607:fae0:0:c::/64	2^64	0	0	7			nect Available					
2607:fae0:0:d::/64	2^64	0	0	7		6con	nect Available	Assign				
2607:fae0:0:e::/64	2^64	0	0	7			nect Available					
2607:fae0:0:f::/64	2^64	0	0	7		6con	nect Available	Assign				
2607:fae0:0:10::/64	2^64	0	0	7		6con	nect Available	Assign				
2607:fae0:0:1000::/64	2^64	0	0	7		6con	nect Available	Assign				
2607:fae0:0:1001::/64	2*64	0	0	7		6con	nect Available	Assign				
2607:fae0:0:1002::/64	2^64	0	0	7		6con	nect Available	Assign				
2607:fae0:1:0::/48	2^48	0	0	7		6con	nect Available	Assign				
2607:fae0:2:0::/48	2^48	1	0	8		Infini	T Consulting	Description	whois vie	wSWIP sen	dDES	WIP
2607:fae0:3:0::/48	2^48	0	0	7		6con	nect Available	Assign				
2607:fae0:4:0::/48	2^48	0	0	7		6con	nect Available	Assign				
2607:fae0:5:0::/48	2^48	0	0	7		6con	nect Available	Assign				
2607:fae0:6:0::/48	2^48	0	0	7		6con	nect Available	Assign				
2607:fae0:7:0::/48	2^48	0	0	7		6con	nect Available	Assign				

Generate next /64 Glue for Infrastructure



## ALLOCATION AND ASSIGNMENT TOOLS If you don't, DNS zones work well.

1 X X X X X X X X X X X X X X X X X X X			
RAAAAAAAAAAAAAAAAAAAAAAAAAAAAAAAAAAAAA			
STA BID JERTODAPER JOB.	and set	ar ar i fa	disper com. {
Americania - Sectore Same - Sectore Star - Same Americania - Castro - Same Americania - Castro - Star			
NUM CONTRACTOR START & PARA			
difficient of Coping of Lot 8 short			
And I I History Th.			
E St est and determined over com-			
<ul> <li>K) And Anthologyer Join</li> <li>K) and Anthologyer Join</li> <li>K) and Anthologyer Join</li> </ul>			
2 2027 rf.bd: millio aldddi fel Drhaenau' sofa a			
a party top protocol consists of anders			
A2888888888888888888888888888888888888			tellt pole par upvi and telligen con. tellt-of 7-200p ets. (pvi antited per con.
5.2		1.1	tent or in the one law and address one.
******			tell ap-co-ipd antalaser con-
		110	tells of 2.200 of a toy of a local and a local per state.
			LINE OF PARTY OF A DATA AND A DATA
		1.0	crift 2006 of a cost and believer con- trift eige-chillopet and techniever con-
		-	telli ogi oli upoi antistiger am
			teriti-te-too upot united aper yoe.
			terits 500x6-lise (get) and teriligen your-
			er92-52945-tim-spit-anitediaper.com. er93-52946-tim-spit-anitediaper.com.
			infinitial, test and address and
***************			that the best seen and an industry one.
			Wardte Arth. and a poor land anticologies and Wardte Arth. 2005. doi: 10.1011/j.acticologies.com
********			manifed to the same and an inclusion one
*****************			Warriel Arth-para-pas. Last annihilitare con- Warriel Arth-ag-sic Last annihilitare con-
**************			the set of
***************			Transfer Jorni, comp. and capital and contract of the Contract
			1 50011
2 2007 (1508) 00054/004 (2008)			7.4.2.8
***************			THE REPORT OF THE PROPERTY AND A DEPARTMENT OF THE PROPERTY OF
			made pett-289-ato. (p4. accessing 2.5.2.8
2 2007 of Solid an appropriate Clock.			7.6.8.8
*****************			Prophilic Article 2000 and a love and and and and
			matshartt and an interaction 4.5.2.8
CONTRACTOR AND			2.9.8.8
*****************			Product of the company of the second base
******			marticit.cml:-cmp-ons.cput.aerosthaer 5,9,8,8
District Sales and the sales			3.9.8.8
****************		12	
			manmort me do tes antestare 0.5.2.8
· Intelligence and the second			6.6.8.8
*****************			THE STORE AND A DESCRIPTION OF A DESCRIP
******************			Hat27.cm2.20p.atc.tpd.actellan 3.5.2.8
- NEW COLUMN AND ADDRESS OF A DESCRIPTION			
****************			Tellhold and the second of 1.5.2.8
*****************		1.00	mattriant one student annataes 2.1.1.8
**************			Figl-13.brill-200-als.ipd.asticalara
			Sight Burrist 2000 also Look and Allowing 8.4.2.8
			STOL OF
<ul> <li>Digit of Subult annual of a Close</li> </ul>			
****************			Post-2 carter and share and an indiana and a second and a
<ul> <li>Dial of Solid Brandson Base And Activity</li> </ul>			
****************			Hardol 2rt0-200 also lost anticidayer con- gli 5 8.5rt0 esp anti-test anticidayer con-

	36 <b>88</b> 691288	1381 ; 5 ; Ref: ; Ret: ; Exp	ns1.unitedlayer.com. Serial resh after 3 hours ry after 1 hour ire after 8 days num TTL	hostmaster.unitedlayer.com.
8		NS NS	ns1.unitedlayer.com. ns2.unitedlayer.com.	

; 2607:f3a0:0000:0000/48 Internal infra

	22	Hardeland and an		
		7.4.2.8.8.8.8.8.8.8.8.8.8.8.8.8.8.8.8.8.8	PTR	br81-paix-pap.ipv6.unitedlayer.com.
		Turn brit mp. Holpet. answer 2.5.2.8.8.8.8.8.8.8.8.8.8.8.8.8.8.8.8.8.	PTR	br82-sf7-288p-sf0.ipv6.unitedlayer.com.
		7.6.8.8.8.8.8.8.8.8.8.8.8.8.8.8.8.8.8.8.	PTR	br81_eqc_sjc.ipv6.unitedlayer.com.
	-	1.5.2.8.8.8.8.8.8.8.8.8.8.8.8.8.8.8.8.8.8	PTR	br81-sf9-200p-sf0.ipv6.unitedloyer.com.
		2.9.8.8.8.8.8.8.8.8.8.8.8.8.8.8.8.8.8.8.	PTR	cr81-sf7-200p-sfo.ipv6.unitedloyer.com.
	110	8.	PTR	cr82-sf7-200p-sfo.ipv6.unitedloyer.com.
		3.9.8.8.8.8.8.8.8.8.8.8.8.8.8.8.8.8.8.8.	PTR	cr04-200p-sfo.ipv6.unitedlayer.com.
	110	0.5.2.0.0.0.0.0.0.0.0.0.0.0.0.0.0.0.0.0.	PTR	br81-eqx-chi.ipv6.unitedlayer.com.
		8.8.8.8.8.8.8.8.8.8.8.8.8.8.8.8.8.8.8.	PTR	br81-eqc-ash.ipv6.unitedlayer.com.
*********		3.5.2.8.8.8.8.8.8.8.8.8.8.8.8.8.8.8.8.8.8	PTR	br81-1w-lax.ipv6.unitedlayer.com.
		1.5.2.8.8.8.8.8.8.8.8.8.8.8.8.8.8.8.8.8.8	PTR	br81-538v6-lax.ipv6.unitedlayer.com.
		2.1.1.8.8.8.8.8.8.8.8.8.8.8.8.8.8.8.8.8.	PTR	ar82-530v6-lax.ipv6.unitedlayer.com.
		7.2.1.8.8.8.8.8.8.8.8.8.8.8.8.8.8.8.8.8.8	PTR	ar83-538v6-lax.ipv6.unitedlayer.com.
	1	S.4.2.8.8.8.8.8.8.8.8.8.8.8.8.8.8.8.8.8.8	PTR	lo4581rtr1.ipv6.unitedloyer.com.
		Part & cells (Min-sta-sand-astronham)		



#### **NUMBERING PLAN**

#### /16 /32 /48 /64 /80 /96 /112 v v v v v v v v 2001:aaaa:bbbb:cccc:dddd:eeee:ffff:1111

Here is a little shortcut to hopefully help you subnet IPv6.

/16 /32 /48 /64 /80 /96 /112 v v v v v v v 2001:aaaa:bbbb:cccc:dddd:eeee:ffff:1113

Prefix	/48 count	/56 count	Number of /64 Subnets	Number of Hosts
/64			1	18,446,744,073,709,551,616 (2^64) (quintillion)
/63 /62 /61 /60			2 4 8 16	36,893,488,147,419,103,232 73,786,976,294,838,206,464 147,573,952,589,676,412,928 295,147,905,179,352,825,856
/59 /58 /57			32 64 128	590,295,810,358,705,651,712 1,180,591,620,717,411,303,424 (sextillion) 2,361,183,241,434,822,606,848
/56		1	256	4,722,366,482,869,645,213,696 (2^72)
/55 /54 /53 /52 /51 /50 /49		2 4 8 16 32 64 128	512 1,024 2,048 4,096 8,192 16,384 32,768	9,444,732,965,739,290,427,392 18,889,465,931,478,580,854,784 37,778,931,862,957,161,709,568 75,557,863,725,914,323,419,136 151,115,727,451,828,646,838,272 302,231,454,903,657,293,676,544 604,462,909,807,314,587,353,088
/48	1	256	65,536	1,208,925,819,614,629,174,706,176 (2^80) (septillion)
	65,536	1,208,925,8	19,614,629,174,70	6,176 (2^80) (septillion) 31

Tuesday, October 20, 2009



# NUMBERING PLAN Cut first /48 for infrastructure

#### Cut a /64 off the top for loopbacks

РΠ

PTI PTI

PT

PT

PT

РТ

PT

РТ

РΤ

PT

PT

PT

PΤ

217	PTR	cr82-365m-sfo.unitedlayer.com.
226	PTR	cr01-365m-sfo.unitedlayer.com.
234	PTR	br01-530v6-lax.unitedlayer.com.
247	PTR	br01-paix-pao.unitedlayer.com.
251	PTR	br01-530v6-lax.unitedlayer.com.
252	PTR	br02-sf7-200p-sfo.unitedlayer.com.
253	PTR	br01-1v-lax.unitedlayer.com.
254	PTR	br01-sf9-200p-sfo.unitedlayer.com.

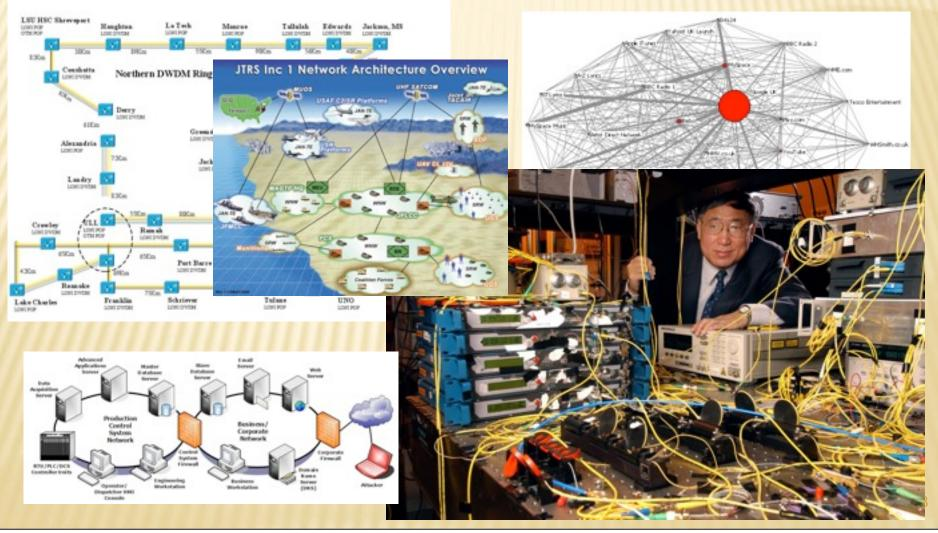
#### ; 2607:f3a0:0:0000/64 Loopbacks of routers

2	br01-paix-pao.ipv6.unitedlayer.com.
2	br02-sf7-200p-sf0.ipv6.unitedloyer.com.
2	br01-eqx-sjc.ipv6.unitedlayer.com.
2	br01-sf9-200p-sfo.ipv6.unitedloyer.com.
2	cr01-sf7-200p-sf0.ipv6.unitedlayer.com.
2	cr82-sf7-200p-sf0.ipv6.unitedlayer.com.
2	cr04-200p-sfo.ipv6.unitedlayer.com.
2	br01-eqx-chi.ipv6.unitedlayer.com.
2	br01-eqx-ash.ipv6.unitedlayer.com.
2	br01-1w-lax.ipv6.unitedlayer.com.
2	br01-530v6-lax.ipv6.unitedlayer.com.
2	ar82-530v6-lax.ipv6.unitedlayer.com.
2	ar83-530v6-lax.ipv6.unitedlayer.com.
2	la4581rtr1.ipv6.unitedlayer.com.



## **ARCHITECTURE OF YOUR NETWORK**

Opportunity to change vs. keep the same as v4



Tuesday, October 20, 2009



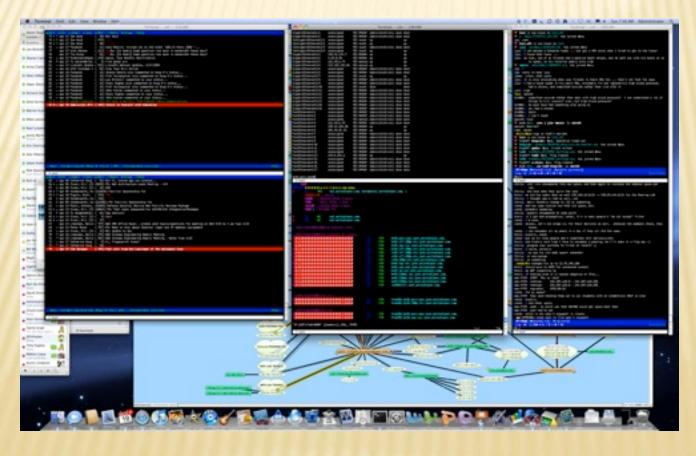
#### **ARCHITECTURE CHOICES**

- There are a ton of opinions about how to architect a network. For the purpose of this presentation, I've just picked one.
- Basic Network Architecture
  - + Loopbacks and connected infrastructure into OSPF
  - + iBGP full mesh sourced off loopbacks
  - + iBGP next-hop-self
  - + All connected except loopbacks into iBGP
  - + eBGP distribution via route-maps and communities



#### **CONFIGURING YOUR BACKBONE**

Open your mail client, DNS zone editor and whatever application you use to access routers.





# NUMBERING PLAN Back to the DNS zone.. Let's get started

#### IPv4 4th octet/32 -> IPv6 ::X/128

217	PTR	cr02-365m-sfo.unitedlayer.com.
226	PTR	cr01-365m-sfo.unitedlayer.com.
234	PTR	br01-530v6-lax.unitedlayer.com.
247	PTR	br01-paix-pao.unitedlayer.com.
251	PTR	br01-530v6-lax.unitedlayer.com.
/52	PTR	br02-sf7-200p-sfo.unitedlayer.com.
253	PTR	br01-1v-lax.unitedlayer.com.
254	PTR	br01-sf9-200p-sfo.unitedlayer.com.

#### ; 2607:f3a0:0:0000/64 Loopbacks of routers

PTR	br01-paix-pao.ipv6.unitedlayer.com.
PTR	br02-sf7-200p-sf0.ipv6.unitedlayer.com.
PTR	br01-eqx-sjc.ipv6.unitedlayer.com.
PTR	br01-sf9-200p-sfo.ipv6.unitedlayer.com.
PTR	cr01-sf7-200p-sfo.ipv6.unitedlayer.com.
PTR	cr02-sf7-200p-sf0.ipv6.unitedloyer.com.
PTR	cr04-200p-sfo.ipv6.unitedlayer.com.
PTR	br01-eqx-chi.ipv6.unitedlayer.com.
PTR	br01-eqx-ash.ipv6.unitedlayer.com.
PTR	br01-1w-lax.ipv6.unitedlayer.com.
PTR	br01-530w6-lax.ipv6.unitedlayer.com.
PTR	ar02-530w6-lax.ipv6.unitedlayer.com.
PTR	ar83-538w6-lax.ipv6.unitedlayer.com.
DTD	lo4501rtr1 inv6 unitedlover com



#### **STARTING ROUTER**

# Pick one router connected to an IX to start with. 1005 router 080f 23342 Some versions of IOS require this.

interface Loopback0
description [UL:LOOPBACK]
ip address 209.237.224.247 255.255.255.255
ipv6 address 2607:F3A0::247/128
ipv6 enable
ipv6 ospf 23342 area 0

br01-paix-pao(config)#ipv6 ospf name-lookup

interface Vlan903
description [UL:VLAN] ->br01-eqx-sjc-v903
mtu 9216
ip address 207.7.159.53 255.255.255.252
ip ospf cost 2
ipv6 address 2607:F3A0:0:2::1/64
ipv6 enable
ipv6 ospf 23342 area 0

- Enable IPv6 on the interface
- Add the IPv6 Address
- Enable IPv6 OSPF name-lookup
- Extend to edge
   interfaces facing
   backbone routers.



#### **EXTENDING IPV6 INTO YOUR CORE**

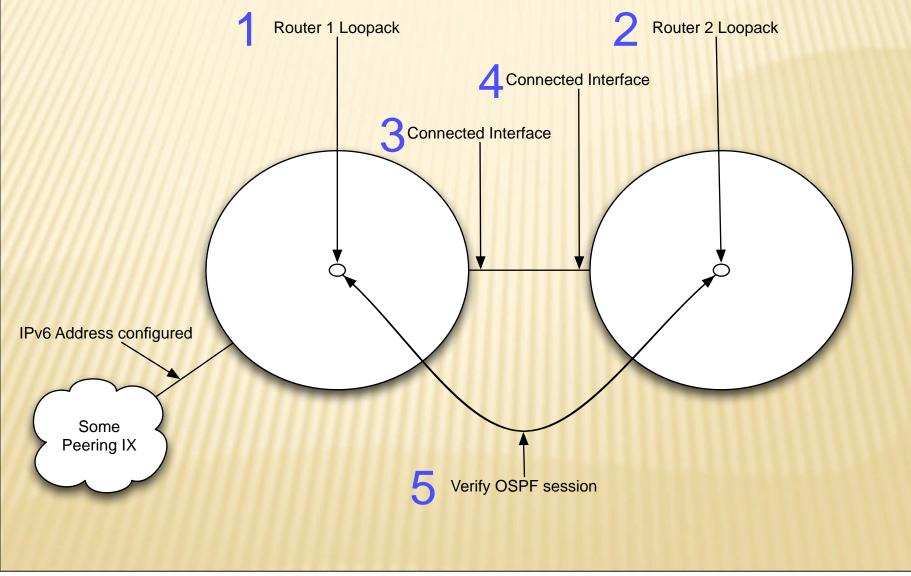
#### Rinse. Repeat.

Extend from the outside in and watch as the OSPFv3 IPv6 sessions come up

br01–paix–pao#sh ip os ne									
Neighbor ID Pri cr01–55sm–sjc.u 1 br01–eqx–sjc.un 1 br02–sf7–200p–s 1 br01–paix–pao#sh ipv6	State FULL/DR FULL/DR FULL/DR os ne	Dead Time 00:00:31 00:00:34 00:00:39	Address 207.7.159.110 207.7.159.54 207.7.129.74	Interface Vlan905 Vlan903 Vlan902					
Neighbor ID Pri br01-eqx-sjc.un 1 br02-sf7-200p-s 1 br01-paix-pao#	State FULL/DR FULL/DR	Dead Time 00:00:31 00:00:36	Interface ID 85 79	Interface Vlan903 Vlan902					

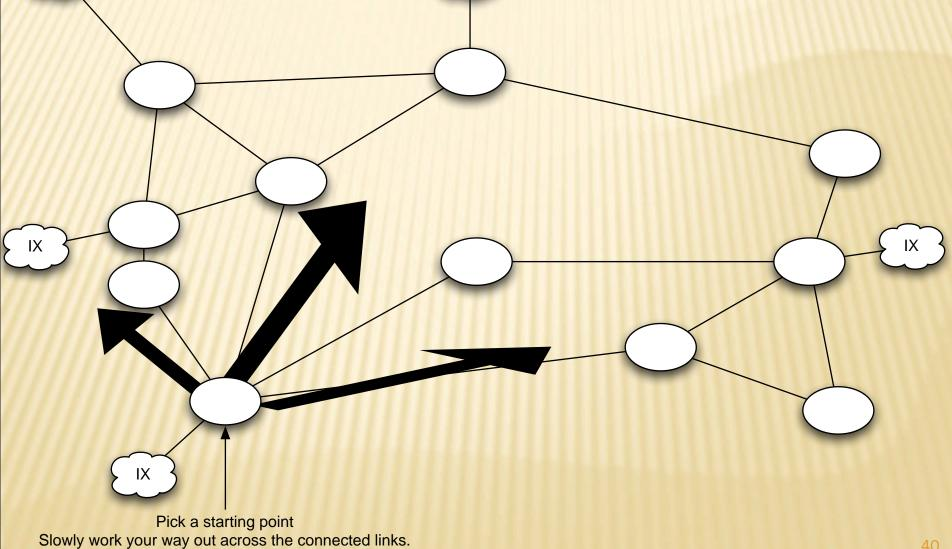


#### **EXTENDING IN FROM THE PEERING EDGE**





## **10,000 FOOT VIEW**



IX

IX



#### MANAGING ASSIGNMENTS WITH DNS ZONE

- First /48 for all internal infrastructure
  - + Alternatively you can get a direct allocation for this.
- First /64 of the /48 for router loopbacks
- Second /64 is for your first connected interface



#### **CUT, PASTE, INCREMENT**

; 2607:f3a0:0:0001/64 Link	
1.0.0.0.0.0.0.0.0.0.0.0.0.0.0.0.1.0.0.0	
2.0.0.0.0.0.0.0.0.0.0.0.0.0.0.0.1.0.0.0	
; 2607:f3a0:0:0002/64 Link	
1.0.0.0.0.0.0.0.0.0.0.0.0.0.0.0.2.0.0.0	
2.0.0.0.0.0.0.0.0.0.0.0.0.0.0.0.2.0.0.0	
; 2607:f3a0:0:0003/64 Link	
1.0.0.0.0.0.0.0.0.0.0.0.0.0.0.0.3.0.0.0	
2.0.0.0.0.0.0.0.0.0.0.0.0.0.0.0.3.0.0.0	
; 2607:f3a0:0:0004/64 Link	
1.0.0.0.0.0.0.0.0.0.0.0.0.0.0.0.0.4.0.0.0	
2.0.0.0.0.0.0.0.0.0.0.0.0.0.0.0.4.0.0.0	
; 2607:f3a0:0:0005/64 Link	
1.0.0.0.0.0.0.0.0.0.0.0.0.0.0.0.0.0.5.0.0.0	
2.0.0.0.0.0.0.0.0.0.0.0.0.0.0.0.0.0.5.0.0.0	
; 2607:f3a0:0:0006/64 Link	
1.0.0.0.0.0.0.0.0.0.0.0.0.0.0.0.0.0.0.0	
2.0.0.0.0.0.0.0.0.0.0.0.0.0.0.0.0.0.0.0	
; 2607:f3a0:0:0007/64 Link	
1.0.0.0.0.0.0.0.0.0.0.0.0.0.0.0.0.0.0.7.0.0.0	
2.0.0.0.0.0.0.0.0.0.0.0.0.0.0.0.0.0.7.0.0.0	

PTR	Vlan902.br01-paix-pao.ipv6.unitedlayer.com.
PTR	Vlan902.br02-200p-sfo.ipv6.unitedlayer.com.
PTR	Vlan903.br01-paix-pao.ipv6.unitedlayer.com.
PTR	Vlan903.br01-eqx-sjc.ipv6.unitedlayer.com.
PTR	Vlan904.br01-200p-sfo.ipv6.unitedlayer.com.
PTR	Vlan904.br01-eqx-sjc.ipv6.unitedlayer.com.
PTR	Vlan804.br02-200p-sfo.ipv6.unitedlayer.com.
PTR	Vlan804.br01-200p-sfo.ipv6.unitedlayer.com.
PTR	Vlan518.br01-200p-sfo.ipv6.unitedlayer.com.
PTR	Vlan518.cr01-200p-sfo.ipv6.unitedlayer.com.
PTR	Vlan529.br01-200p-sfo.ipv6.unitedlayer.com.
PTR	Vlan529.cr02-200p-sfo.ipv6.unitedlayer.com.
PTR	Vlan807.cr01-200p-sfo.ipv6.unitedlayer.com.
PTR	Vlan807.cr02-200p-sfo.ipv6.unitedlayer.com.



#### WHAT COMES AFTER 9?

; 2607:f3a0:0:0009/64 Link		
1.0.0.0.0.0.0.0.0.0.0.0.0.0.0.0.0.0.0.0	PTR	Vlan519.br82-288p-sfo.ipv6.unitedlayer.com
2.8.8.8.8.8.8.8.8.8.8.8.8.8.8.8.8.9.8.9.	PTR	Vlar519.cr81-200p-sfo.ipv6.unitedlayer.com
; 2607:f3a0:0:000a/64 Link		
1.8.8.8.8.8.8.8.8.8.8.8.8.8.8.8.8.8.8.8	PTR	Gig2-13.br01-200p-sfo.ipv6.unitedlayer.com
2.8.8.8.8.8.8.8.8.8.8.8.8.8.8.8.8.8.9.0.8.8.8	PTR	Gig3-0.cr04-200p-sfo.ipv6.unitedlayer.com.
; 2607:f3a0:0:000b/64 Link		
9.8.8.d.8.8.8.8.8.8.8.8.8.8.8.8.8.8.8.8.	PTR	Pos2-2.cr04-200p-sfo.ipv6.unitedlayer.com.
2.8.9.9.9.9.9.9.9.9.9.9.9.9.9.9.9.9.9.9.	PTR	S8-3-0.br01-eqx-chi.ipv6.unitedloyer.com.
; 2607:f3a0:0:000c/64 Link		
1.0.0.0.0.0.0.0.0.0.0.0.0.0.0.c.0.0.0	PTR	Vlan180.br82-288p-sfo.ipv6.unitedlayer.com
2.8.8.8.8.8.8.8.8.8.8.8.8.8.8.8.8.8.8.8	PTR	g8-1-8.br81-eqx-ash.ipv6.unitedlayer.com.
; 2607:f3a0:0:000d/64 Link		
1.0.0.0.0.0.0.0.0.0.0.0.0.0.0.0.0.0.0.0	PTR	58-2-0.br01-eqx-ash.ipv6.unitedlayer.com.
2.8.8.8.8.8.8.8.8.8.8.8.8.8.8.8.8.8.8.4.8.8.8	PTR	58-1-3.br01-1w-lax.ipv6.unitedlayer.com.
; 2607:f3a0:0:000e/64 Link		
1.0.0.0.0.0.0.0.0.0.0.0.0.0.0.0.0.0.0.0	PTR	Vlan880.br81-288p-sfo.ipv6.unitedlayer.com
2.8.8.8.8.8.8.8.8.8.8.8.8.8.8.8.8.8.8.8	PTR	Vlan880.br81-1w-lax.ipv6.unitedlayer.com.
; 2607:f3a0:0:000f/64 Link		
1.0.0.0.0.0.0.0.0.0.0.0.0.0.0.1.0.0.0	PTR	Vlan082.br82-280p-sfo.ipv6.unitedlayer.com
2.8.8.8.8.8.8.8.8.8.8.8.8.8.8.8.8.8.8.8	PTR	Vlan882.br81-1w-lax.ipv6.unitedlayer.com.
; 2607:f3a0:0:0010/64 Link		
1.0.0.0.0.0.0.0.0.0.0.0.0.0.0.1.0.0	PTR	Vian851.br81-539v6-lax.ipv6.unitedlayer.co
2.8.8.8.8.8.8.8.8.8.8.8.8.8.8.8.8.8.8.8	PTR	Vlan851.br81-1w-lax.ipv6.unitedlayer.com.
; 2607:f3a0:0:0011/64 Link		
1.0.0.0.0.0.0.0.0.0.0.0.0.0.0.1.1.0.0	PTR	Vlan883.br81-200p-sfo.ipv6.unitedlayer.com
2.0.0.0.0.0.0.0.0.0.0.0.0.0.0.1.1.0.0	PTR	Gig8-1-8.br81-538v6-lax.ipv6.unitedlayer.c



# CONFIGURE THE BACKBONE Time passes.. /64s and /128s in OSPF

v6 Routing Table - Default - 1004 entries C - Connected, L - Local, 5 - Static, U - Per-user Static route 8 - 80P, 8 - 80P, 11 - 1919 L1, 12 - 1909 L2 14 - 1515 intergreg, 15 - 1515 summary 0 - COPF Drize, 02 - COPF Driver, OEL - COPF ext 1, OE2 - COPF ext 2 ONE - OSPF NESA ent 1, ONE - DSPF NESA ent 2 26871973481166/128 [158/91] VIO FEDELLISVUMF PELS (0000, VIGNAE) 2687:/7348: 167/128 [158/1] VIA FEBRUIZZAIORF (FE28) SION, VIAVARO 2687:F3e8: 192/120 [158/2] VIA PERCISSION PESS (8008, VIA-062 26871F3681795/128 [158/2] VIO FERE: 219: 77 STEM (\$600), VIO:062 2687xF3681x112/128 [118/9] via FENEL119CWF pFE16 (0000, Vian982 2007yF3x81:127/128 [118/9] VLD FEMOLIZIVC/FF pFE16 pb000, VLanH62 2687-973481:1251/528 [318/2] VIG FEDRULIZIVOWY (FEIS (0000, VIG-082) 26875F368c1252/128 [118/1] VIA PERCISSIONY (PESS (8000, VIA-002 26875F368c1253/128 [118/2] via FEB0: 1219:7FF (FE31:18800, Viar062 268TuF3e811254/s28 [\$18/2] via FEB8: 1219:7FF sFE36 10000, Vian982 SMITHFAMINICALLY (\$18/0] VID FERRILLING WF SFELL 20000, VID-982 2017/13/06/01/07/04 [338/2] VIA FEBRUIZSUTY PETLIBOOR, VIA-082 2007/97348181511/64 [318/0] VIG FEBRUEISSUNF PETER ANNA. NUMBER 2687:/5680:8161:/64 [21 VIA PERMISSIVE PERMIT 268T1F3w8081711/64 [11 VIO FERRESSIVE FF OFEN 0 26871F346181811/64 [31 VIO FERREIZISCHT SFES 200707340101911/04 [33 VIA FEBRUILLING FF OFEN 20071/7340101011/04 [33 YOR FERMULTING FF PEN 2687:F348:Rtf::/64 [33 VIA PERMITENTER PER 2687:F368c8cF11/64 [11 0 VIA PERCISSION PER 268TuF3e8v8118v1/64 [1 VID FERRELLING FF SFER 26871F3x81815311/64 [3 VID FEBREILISCHE SES 2017/7340-01211/94 (1 VIA FERRIGHT PES 2007173481815411/64 [1 YOR FEMALIZATION FER 268ToF3+8c815511/94 [1 0 VIA PERFECTATION PER 26871F3680815611/64 [1 VIA PERMISSION PERMIT 26871#3681811711/64 (1 VIO FEBREIZIACHT STEN 2007073081812811/94 [3 VIA PERMITING WE STED antersenationen (1 VIA FERRISSING FF (FES 26875F34808cbDcs/64 [1 П YOR PERMITATIVE PERMIT 2687:F368:8:1E:1/64 [1 Via PERIO CLUCPE (FE) agir-ogo#

```
br01-paix-pao#sh ipv6 route ospf
               IPv6 Routing Table - Default - 1834 entries
               Codes: C - Connected, L - Local, S - Static, U - Per-user Static route
                     B - BGP, R - RIP, I1 - ISIS L1, I2 - ISIS L2
                     IA - ISIS interarea, IS - ISIS summary
                     0 - OSPF Intra, OI - OSPF Inter, OE1 - OSPF ext 1, OE2 - OSPF ext 2
                     ON1 - OSPF NSSA ext 1, ON2 - OSPF NSSA ext 2
                 2607:F3A0::66/128 [110/91]
               0
                   via FE80::219:7FF:FE31:B000, Vlan902
                 2607:F3A0::67/128 [110/1]
                   via FE80::21A:30FF:FE28:15C0, Vlan903
                 2607:F3A0::92/128 [110/2]
  YIU FEOD...219.711 . EJI.0000, YIUN902
2607:F3A0:0:3::/64 [110/3]
 via FE80::219:7FF:FE31:B000, Vlan902
2607:F3A0:0:4::/64 [110/2]
```

```
via FE80::219:7FF:FE31:B000, Vlan902
```

```
2607:F3A0:0:5::/64 [110/3]
```

```
via FE80::219:7FF:FE31:B000, Vlan902
```

```
2607:F3A0:0:6::/64 [110/3]
```



#### WHERE ARE WE?

**Obtain an IPv6 allocation** My first IPv6 packets Dual stacking the backbone **OSPFv3** implementation IPv6 iBGP implementation **IPv6 eBGP implementation** IPv6 peering Extending dual stack from the backbone IPv6 for your customers



#### WHERE ARE WE CONT.

- IPv6 configured on all exchange interfaces
- IPv6 configured on all loopback interfaces
- IPv6 configured on all connected interfaces between backbone routers.
- OSPFv3 configured on Loopbacks (/128s)
- OSPFv3 configured on connected (/64s)
- What's next?
  - + I want to access the rest of the IPv6 world
  - + Next we configure iBGP



#### **IPV6 PEER PEER-GROUP**

Peer group for an IPv6 peer:

- + neighbor PEERS-v6 peer-group
- + neighbor PEERS-v6 soft-reconfiguration inbound
- + neighbor PEERS-v6 prefix-list Sanity-v6 in
- + neighbor PEERS-v6 prefix-list Sanity-v6 out
- + neighbor PEERS-v6 route-map PEER-IN-v6 in
- + neighbor PEERS-v6 route-map PEER-OUT-v6 out

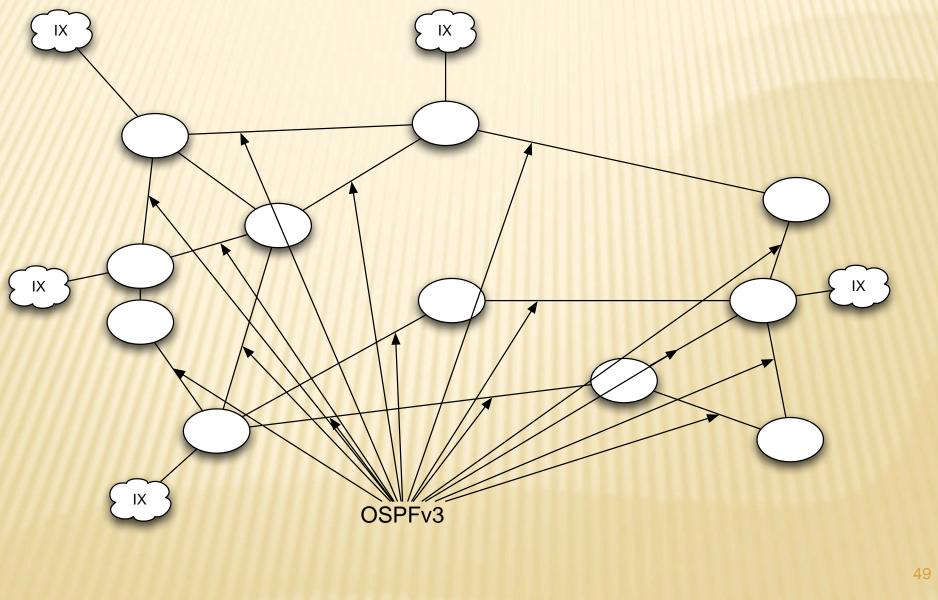


#### **IPV6 IBGP PEER-GROUP**

- Peer group for an IPv6 core router:
  - + neighbor CORE-v6 peer-group
  - + neighbor CORE-v6 remote-as XXXX < your ASN
  - + neighbor CORE-v6 soft-reconfiguration inbound
  - + neighbor CORE-v6 update-source LoopbackO
  - + neighbor CORE-v6 send-community
  - + neighbor CORE-v6 next-hop-self

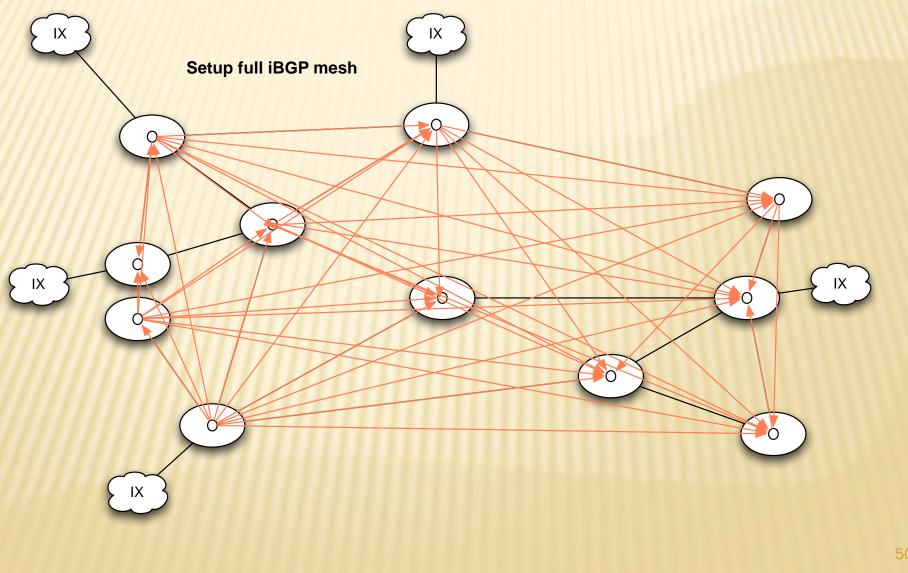


#### **IBGP OVER OSPFV3**





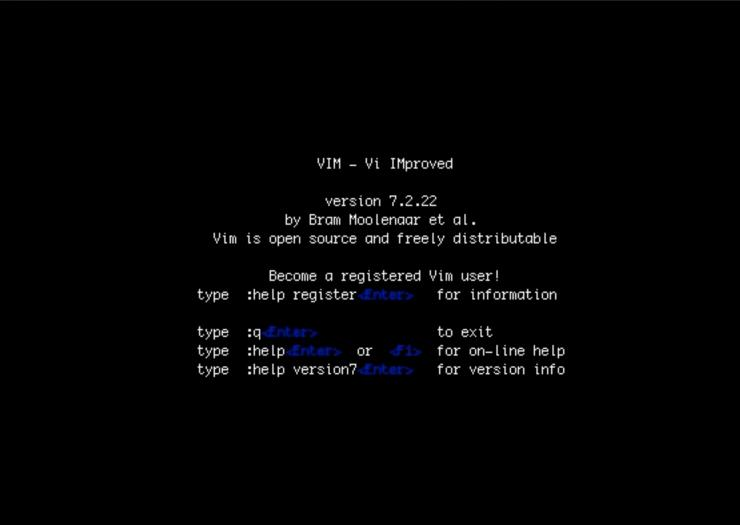
#### **IBGP SOURCES OFF LOOPBACKS**





#### **OPEN AN EDITOR FOR COMMON CONFIGS**

Terminal - vim - 101×29



0 0

51



#### **IBGP CONFIGURATION**

- Remember iBGP is going to handle connected interfaces (except loopbacks)
- We use a route-map to do this:
  - + route-map redist-connected-v6 deny 10
    - × match interface Loopback0
  - + route-map redist-connected-v6 permit 20
    - × match ipv6 address matchall
    - × set community 6:1



# **BASIC IPV6 BGP CONFIG**

- + router bgp XXXX <- your ASN
- + address-family ipv6
- + network 2607:ffff::/32 <- Your block
- + neighbor CORE-v6 peer-group
- + neighbor CORE-v6 remote-as XXXX < your ASN
- + neighbor CORE-v6 soft-reconfiguration inbound
- + neighbor CORE-v6 update-source Loopback0
- + neighbor CORE-v6 send-community
- + neighbor CORE-v6 next-hop-self
- + redistribute connected route-map redist-connected-v6
- + no synchronization



## MAKE A LIST OF ROUTER LOOPBACKS

- 2607:ffff:66
- 2607:ffff:67
- **2607:ffff:92**
- 2607:ffff:95
- 2607:ffff:247
- **2607:ffff:251**
- 2607:ffff:252
- **2607:ffff:253**
- 2607:ffff:254



#### **BUILD NEIGHBOR CONFIG**

Convert to internal neighbor statements + neighbor 2607:ffff:66 peer-group CORE-v6 + neighbor 2607:ffff:67 peer-group CORE-v6 + neighbor 2607:ffff:92 peer-group CORE-v6 + neighbor 2607:ffff:95 peer-group CORE-v6 + neighbor 2607:ffff:251 peer-group CORE-v6 + neighbor 2607:ffff:252 peer-group CORE-v6 + neighbor 2607:ffff:253 peer-group CORE-v6 + neighbor 2607:ffff:254 peer-group CORE-v6



## **CONFIG FILE TO PUSH**

#### config t

route-map redist-connected-v6 deny 10 match interface Loopback0

route-map redist-connected-v6 permit 20 match ipv6 address matchall set community 6:1

router bgp 23342 address-family ipv6 network 2607:F3A0::/32

neighbor ul-inet-core-v6 peer-group neighbor ul-inet-core-v6 remote-as 23342 neighbor ul-inet-core-v6 update-source Loopback0 neighbor ul-inet-core-v6 send-community neighbor ul-inet-core-v6 next-hop-sel neighbor ul-inet-core-v6 soft-reconfiguration inbound

neighbor 2607:F3A0::66 peer-group ul-inet-core-v6 neighbor 2607:F3A0::67 peer-group ul-inet-core-v6 neighbor 2607:F3A0::92 peer-group ul-inet-core-v6 neighbor 2607:F3A0::95 peer-group ul-inet-core-v6 neighbor 2607:F3A0::251 peer-group ul-inet-core-v6 neighbor 2607:F3A0::251 peer-group ul-inet-core-v6 neighbor 2607:F3A0::252 peer-group ul-inet-core-v6 neighbor 2607:F3A0::253 peer-group ul-inet-core-v6 neighbor 2607:F3A0::254 peer-group ul-inet-core-v6

redistribute connected route-map redist-connected-v6 no synchronization



## **PUSHING THE CONFIG FILE**

- At this point we can either push the config file as is or wait until we have the peering peergroup defined as well.
- For the sake of simplicity, let's push this now
- Push using ssh, telnet, rancid, etc.
- NOTE: Remove the neighbor statement to yourself for each of the routers.



#### **IBGP SESSIONS COME UP**

At this point you will only see the connected exchange interfaces in the table.

Lange and the second second	1- 1									
br01-paix-pao#s	nı	ogp ip	vь u s т	in 23342						
BGP router iden	tii	fier 20	09.237.22	24.247, l	ocal AS nu	umber	2334	2		
2607:F3A0::66	4	23342	2185152	2767004	4441680	0	0	1w2d	27	
2607:F3A0::67	4	23342	2396394	2435359	4441680	0	0	25w5d	1527	
2607:F3A0::92	4	23342	464884	2432269	4441680	0	0	1w2d	7	
2607:F3A0::95	4	23342	464903	2432195	4441680	0	0	1w2d	6	
2607:F3A0::251					4441680	0	0	1w2d	11	
2607:F3A0::252				2432188		0	0	1w2d	11	
2607:F3A0::253				2405038		0		1w2d	1651	
2607:F3A0::254		23342	464960	2433266	4441680	0	0	1w2d	12	
br01–paix–pao#										



#### WHERE ARE WE?

**Obtain an IPv6 allocation** My first IPv6 packets Dual stacking the backbone **OSPFv3** implementation **IPv6 iBGP implementation IPv6 eBGP implementation** IPv6 peering Extending dual stack from the backbone IPv6 for your customers



## WHERE ARE WE CONT.

- IPv6 configured on all exchange interfaces
- IPv6 configured on all loopback interfaces
- IPv6 configured on all connected interfaces between backbone routers.
- OSPFv3 configured on Loopbacks (/128s)
- OSPFv3 configured on connected (/64s)
- All inter-AS routers are exchanging IPv6 BGP routes
- OSPFv3 is managing iBGP routing based on next-hop (LoopbackOs)



#### **CONFIGURING PEERS**

- We've done all this work, and still can't reach the outside world!
  - + We need a peering peer-group and a peer!
  - + neighbor PEERS-v6 peer-group
  - + neighbor PEERS-v6 soft-reconfiguration inbound
  - + neighbor PEERS-v6 prefix-list Sanity-v6 in
  - + neighbor PEERS-v6 prefix-list Sanity-v6 out
  - + neighbor PEERS-v6 route-map PEER-IN-v6 in
  - + neighbor PEERS-v6 route-map PEER-OUT-v6 out



# **CONFIGURING PEERS BASIC SANITY**

- Basic sanity prefix-list
  - + ipv6 prefix-list Sanity-v6
    - × seq 5 permit ::/0 ge 16 le 48
    - × seq 10 deny ::/0 le 128
- Don't redistribute peering points connecteds
  - + ipv6 prefix-list PEERINGPOINTS
    - × seq 5 permit 2001:504:0:1::/64
    - × seq 10 permit 2001:504:D:1::/64
    - × seq 15 permit 2001:504:13:1::/64
    - × seq 20 permit 2001:504:0:3::/64
    - × seq 25 permit 2001:504:0:2::/64
    - ×seq 30 etc....



#### **CONFIGURE PEERS CONT.**

- Create a list of your ASNs IPv6 prefix(es)
   + ipv6 prefix-list MINE seq 5 permit 2607:ffff::/32
- Create a route-map to apply outbound
  - + route-map PEER-OUT-v6 deny 5
     × match ipv6 address prefix-list PEERINGPOINTS
     + route-map PEER-OUT-v6 permit 10
     × match community ALL-CUSTOMERS
     + route-map PEER-OUT-v6 permit 20
    - × match ipv6 address prefix-list MINE



#### **CONFIGURE PEERS CONT.**

- Create a route-map to apply inbound
  - + route-map PEER-IN-v6 permit 10
    - × match ip address prefix-list Sanity-v6
    - × set local-preference 400
    - × set community 8038:117 Use the same community for peers



#### **TURN UP A PEER!**

- Send e-mail to <u>peering@he.net</u>
  - + HE Peering,
  - + I have completed the dual-stack of my backbone and am ready to turn up IPv6 peering. I would greatly appreciate turning up sessions with you at our common locations. Also, I would appreciate the full IPv6 BGP table.
  - + Cheers,
  - + Aaron
- Remember to attach your peering info file



#### **TURN UP A PEER! CONT.**

#### 000

Terminal - ssh - 124×84

From: Aaron Hughes JauronMunitedLoyerJoom-To: peeringMunitedLoyerJoo Co: peeringMunitedLoyerJoo Boo: Subject: 6939 HE / 23342 UnitedLoyer IPv6 peering

Reply-To: HE Peering.

I am have completed the dual-stack of my backbone and am ready to turn up IPv6 peering. I would greatly appreciate turning up sessions with you at all of our common locations. Also, I would appreciate a full IPv6 table.

UL Information: http://ww23342.peeringdb.com/

AS: 23342 AS-SET: ALTOB AS-UNITEDLAYER Equinix Ashburn IPv4 : 206.223.115.154 Equinix Ashburn IPv6 : 2001:504:0:2:0:2:3342:1 Equinix San Jose JPv4 : 206.223.116.45 Equinix San Jose IPv6 : 2001:504:0:1:0:2:3342:1 Equinix Los Angeles IPv4 : 206.223.123.100 Equinix Los Angeles IPv6 : 2001:504:0:3:0:2:3342:1 PAIX Polo Alto IPv4 : 198.32.176.7 PAIX Palo Alto IPv6 : 2001:504:D::1007 Any2 Los Angeles IPv4 : 206.223.143.17 Any2 Los Angeles IPv6 : 2001:504:13::30 SFMIX San Francisco : 206.197.187.3 Mox-Prefixes-v4: 500 Max-Prefixes-v6: 20 Peering Contact: peringMunitediayer. NGC Contact: supportMunitediayer.com NOC Phone: +1-415-349-2108 No md5 requirement.

Aaron Hughes Facility Security Officer +1-415-349-2128

http://www.unitedlover.com/



#### **TURN UP A PEER! CONT.**

#### Receive reply with 'sessions have been configured'

(MESSING) Her IPv6 Traneit request for additional incations - AS 20042 (inited Lover) sort in the net for peeringing pet dat Tue, 12 3rl 2000 15:29:04 -0700 Reilers ML Tickets -14: -0.116766344 \_291334aps Jve Jrets Hi Apron, I have setup pessions to the following addresses: Equintx 53C1 2001/504/01/1012/3042/1 Devintix ASH: 2001;504:0:2:012:3342:1 If you would like to have any more configured please let us know. Our information is below, if you could drop us a line when you bring them live that would be great. Thanks! Nurricane Electric Peering Information : induct Address: **Harricone Electric** 768 Mission Ct. Present, CA 94530 Phone: 518-508-4108 Fair 518-588-4151 Englis A Informations A56809 AGN:: AS-PACRO: AS-MURRICANE Schange Point Connections: Status Speed IPv4 12-46 1801gE 286.223.115.37 2001:504:0:2::0009:1 POLITATIC-4/94 .... 1861gf 286.223.119.37 2081:504:0:4::0939:1 manutation of 5 1801gf 286.223.118.37 2081:504:0:5::6939:1 CONTRACTOR - Dec. 9 DAL-XINTER 1861gE 286.223.123.37 2001/504:0(3)/809/1 . COULDEX-SOC 1801gE 286.223.156.37 2081:504:0:11:0029:1 . 1861gE 195.66.224.21 2001/710-4001/1868/1 12460 . de la GigE 190.203.5.128 2001/7/8:17:1868-1 . 485-DC UP 1001gE 195.69.145.150 2001:748:1::d508:6939:1 193.239.156.54 2001:7/0:13:14580:6939:5 ML-IX UP-GigE 1801gE 198.32.176.38 2081/5041d1158 1801gE 198.32.118.57 2081/5041/1139 PAIX Polo Alto UP PAILS New York, UP WYELE 1801gE 198.32.168.61 2081/504 (11) (600) (60) 9:1 UP LATTE 198.32.046.50 2081:504:co::c508:c6039:1 18 CigE WICK UP CigE 198.32.229.22 8000#PE UP 10007 2001;1651:25:21:580 1861gE 190.32.100.40 2001:470:100::40 1.0 Partit UP: 1861gE 62-35-254.111 2001/060/0/0/1/0909/1 DE-CIX UP 1001gE 00.81.192.172 2001(7/8)(1000)(8)1

1801gE 198.32.124.126 2001;478:124:126

1861gf 286.223.143.122 2001:504:13:0:0:0:0:0:0:0:14

NOTA.

Any C-LAI

.



#### **TURN UP A PEER! CONT.**

Now we configure our side of the session:

- + router bgp XXXX
- + address-family ipv6
- + neighbor 2001:504:D::10 remote-as 6939
- + neighbor 2001:504:D::10 peer-group PEERS-v6
- + neighbor 2001:504:D::10 description HE

# Router log should show: + %BGP-5-ADJCHANGE: neighbor 2001:504:D::10 Up



# **TEST THE SESSION**

#### Make sure things look good:

- + br01-paix-pao#sh bgp ipv6 u s | in 2001:504:D::10
- + 2001:504:D::10 4 6939 446117 168688 4449635 0 0 2m 1793

#### Session is up and we see 1793 prefixes!

- + br01-paix-pao#sh bgp ipv6 u ne 2001:504:D::10 ad
- + BGP table version is 4449635, local router ID is 209.237.224.247 Status codes: s suppressed, d damped, h history, \* valid, > best, i internal, r RIB-failure, S Stale
- + Origin codes: i IGP, e EGP, ? incomplete
- + Network Next Hop Metric LocPrf Weight Path
- + \*> 2607:F3A0::/32 :: 0 32768 i
- + Total number of prefixes 1

```
I'm advertising my /32!
```



# **TEST REACHABILITY**

#### Now we can finally reach the outside world!

traceroute ipv6 arin.net.Translating "arin.net."...domain server (209.237.230.11) [OK]
 Type escape sequence to abort.Tracing the route to arin.net (2001:500:4:13::80)
 1 paix.ipv6.he.net (2001:504:D::10) 4 msec 0 msec 0 msec
 2 l0gigabitethernet2-4.core1.ash1.he.net (2001:470:0:35::2) [AS 6939] 76 msec 76 msec 72 msec
 3 equi6ix-ash.arin.net (2001:504:0:2:0:1:745:1) 76 msec 76 msec 76 msec
 4 2001:500:4:10::12 [AS 10745] 76 msec 76 msec 76 msec
 5 2001:500:4:11::2 [AS 10745] 80 msec 88 msec 80 msec
 6 \* \* \*

traceroute ipv6 ripe.net. Translating "ripe.net."...domain server (209.237.230.11) [OK] Type escape sequence to abort. Tracing the route to ripe.net (2001:610:240:11::C100:1319) 1 paix.ipv6.he.net (2001:504:D::10) 0 msec 4 msec 0 msec 2 l0gigabitethernet4-1.core1.sjc2.he.net (2001:470:0:32::1) [AS 6939] 0 msec 0 msec 0 msec 3 l0gigabitethernet1-3.core1.nyc4.he.net (2001:470:0:33::2) [AS 6939] 80 msec 80 msec 96 msec 4 l0gigabitethernet1-2.core1.lon1.he.net (2001:470:0:3E::2) [AS 6939] 156 msec 148 msec 148 ms 5 l0gigabitethernet1-1.core1.ams1.he.net (2001:470:0:3F::2) [AS 6939] 156 msec 156 msec 156 msec 6 gw.ipv6.amsix.nikrtr.ripe.net (2001:7F8:1::A500:3333:1) [AS 1200] 156 msec 156 msec 160 msec 7 gw.ipv6.transit.nsrp.ripe.net (2001:610:240:101::1) [AS 3333] 156 msec 156 msec 156 msec 8 ripe.net (2001:610:240:11::C100:1319) [AS 3333] 156 msec 160 msec 70

Tuesday, October 20, 2009



### **SETUP FIRST PEER CONT.**

#### Setup the others sessions and look at the table

br@L-paix-pao#sh bgp ipv6 u

BOP table version is 4449688, local router ID is 209.237.224.247 Status codes: s suppressed, d damped, h history, \* valid, > best, i - internal, r RIB-failure, S Stale Origin codes: i - IGP, e - EGP, ? - incomplete

Mathematic	March Mines	Mark with the	I and bed	the Locate	Part la
Network.	Next Hop	netric	LOCPTT 488	Weight	
2001::/32	2001:504:D::4C 2001:504:D::10		400		12989 24785 12573 7 6939 i
		1	400		6939 1
1	2687:F348::67	1	400		
	2687:F348::253	1			
> 2001:200::/32	2001:504:0::18		400		6939 2588 i
	26871F3481167	0	400		6939 2500 1
1	26871F3A811253	6	400	6	6939 2588 1
> 2001:200:136:1/					
	2001:504:D::10		400		6939 2516 7668 9367 1
	2687:F348::67	0	400		6939 2516 7668 9367 i
1	2607:F340::253	0	400	e	6939 2516 7668 9367 1
12001:200:600::/					
	2607:F340::67	6	400		6939 2516 7667 i
	2001:504:D::10		400		6939 2516 7667 i
	2607:F348::253	e	400		6939 2516 7667 1
12001:200:900:1/					
	26871F3481167	.0	400		6939 2516 7660 1
	20011504101110		400		6939 2516 7668 1
	2687;F348::253	0	400	0	6939 2516 7668 1
2001:200:A000::	/35				
	2001:504:D::10		400		6939 3257 2497 4698 1
×	2687:F348::67	0	400	e	19151 2497 4698 i
> 2001:200:C000::	/35				
	20011504:01110		400		6939 2508 23634 1
	26871F3481167	0	400		6939 2508 23634 1
	26071F34011253	0	400		6939 2500 23634 1
> 2001:200:E000::	/35				
	20011504:D1110		400		6939 4635 7668 1
	2687:F348::67	e	400		6939 4635 7668 1
	2687:F348::253	.0	400		6939 4635 7668 1
12001:200::/32	2687:F348::67	0	400		6939 23911 9000 30035 7610 1
>	2001:504:0::10		400		6939 23911 9000 30035 7610 1
	26871F34811253	0	400	e	6939 23911 9000 30035 7610 1
12001121811/32	2687:F348:::67	0	400	e	19151 2914 1
*	20011504:01110		400	e	6939 2914 1
1	2607:F340::253	.0	400		6939 2914 1
> 2001:220::/35	2001:504:0::10		400		6939 2588 7668 9278 1
1	2687:F348::253	0	400		6939 2588 7668 9278 1
1	2607:F348::67	e	400	e	6939 2588 7668 9278 1
> 2001:220:2000::	/35				
	2001:504:0::10		400	e	6939 4635 23911 7668 9278 38128
1	2687:F348::253	0	400		6939 4635 23911 7668 9278 38128
	2687:F348:167	ė	400		6939 4635 23911 7668 9278 38128



#### WHERE ARE WE?

**Obtain an IPv6 allocation** My first IPv6 packets Dual stacking the backbone **OSPFv3** implementation **IPv6 iBGP implementation IPv6 eBGP implementation IPv6** peering Extending dual stack from the backbone IPv6 for your customers



# **ATTACHING A HOST TO THE V6 NETWORK**

- Now that we have a functioning IPv6 network, let's get a host on-line to play with.
  - + Something non-production?
  - + A small segment of the office?
  - + A development environment?
  - + Your desktop or laptop?

Keep in mind that you are not yet monitoring or supporting your IPv6 network.



Find the interface on the network the host is connected to via IPv4. In this case we have chosen ns0 as our dev box:

br02-sf7-200p-sfo#sh ip route ns0 Routing entry for 209.237.230.32/28 Known via "connected", distance 0, metric 0 (connected, via interface) Redistributing via ospf 23342 Advertised by ospf 23342 metric-type 1 subnets Routing Descriptor Blocks: \* directly connected, via Vlan705

Route metric is  $\theta$ , traffic share count is 1



Look at the existing v4 config

```
interface Vlan705
description [UL:VLAN] Dev nameservers
ip address 209.237.230.44 255.255.255.240
no ip redirects
no ip proxy-arp
!
```



## Grab the next /64 from your DNS zone file:

#### ; START OF CUSTOMERS

; 2607:f3a0:0:1001/64 Link			
1.0.0.0.0.0.0.0.0.0.0.0.0.0.0.0.1.0.0.1	IN	PTR	Vlan13.cr01-200p-sfo.ipv6.unitedlayer.com.
2.0.0.0.0.0.0.0.0.0.0.0.0.0.0.0.1.0.0.1	IN	PTR	Vlan13.cr02-200p-sfo.ipv6.unitedlayer.com.
3.6.4.e.0.2.e.f.f.f.f.3.2.1.2.0.1.0.0.1	IN	PTR	chayote.hn.ipv6.unitedlayer.com.
a.2.b.4.f.e.e.f.f.f.5.c.5.1.2.0.1.0.0.1	IN	PTR	clove.hn.ipv6.unitedlayer.com.
0.5.2.5.6.5.e.f.f.f.8.4.0.3.2.0.1.0.0.1	IN	PTR	ns1.ipv6.unitedlayer.com.
2.9.8.3.3.4.e.f.f.f.8.4.0.3.2.0.1.0.0.1	IN	PTR	ns2.ipv6.unitedlayer.com.
; 2607:f3a0:0:1002/64 Link			
1.0.0.0.0.0.0.0.0.0.0.0.0.0.0.0.2.0.0.1	IN	PTR	Vlan705.br01-200p-sfo.ipv6.unitedlayer.com.
2.0.0.0.0.0.0.0.0.0.0.0.0.0.0.0.0.2.0.0.1	IN	PTR	Vlan705.br02-200p-sfo.ipv6.unitedlayer.com.
a.e.9.5.2.4.e.f.f.f.8.4.0.3.2.0.2.0.0.1	IN	PTR	ns0.ipv6.unitedlayer.com.

In this case I just added 1000. We can worry about regional aggregation later.



Add the IPv6 config to the interface of the router

config t int vI705 ipv6 enable ipv6 address 2607:F3A0:0:1002::2/64

#### Wait a few seconds..

eth0 Link encap:Ethernet HWaddr 00:30:48:42:59:EA inet addr:209.237.230.37 Bcast:209.237.230.47 Mask:255.255.255.240 inet6 addr: 2607:f3a0:0:1002:230:48ff:fe42:59ea/64 Scope:Global inet6 addr: fe80::230:48ff:fe42:59ea/64 Scope:Link UP BROADCAST RUNNING MULTICAST MTU:1500 Metric:1 RX packets:69869405 errors:0 dropped:0 overruns:0 frame:0 TX packets:63543470 errors:1160015 dropped:0 overruns:0 carrier:1160015 collisions:1379164 txqueuelen:100 RX bytes:936819857 (893.4 MiB) TX bytes:1187390989 (1.1 GiB) Base address:0xa000 Memory:ec000000-ec020000

#### Poof!



#### A little testing...

root@ns0:/home/aaronh> ping6 bind.com PING bind.com(trace.ipv6.bind.com) 56 data bytes 64 bytes from trace.ipv6.bind.com: icmp seq=1 ttl=61 time=46.7 ms 64 bytes from trace.ipv6.bind.com: icmp seq=2 ttl=61 time=44.9 ms 64 bytes from trace.ipv6.bind.com: icmp seq=3 ttl=61 time=45.8 ms 64 bytes from trace.ipv6.bind.com: icmp seq=4 ttl=61 time=40.0 ms 64 bytes from trace.ipv6.bind.com: icmp seq=5 ttl=61 time=43.0 ms 64 bytes from trace.ipv6.bind.com: icmp seq=6 ttl=61 time=46.9 ms 64 bytes from trace.ipv6.bind.com: icmp seq=7 ttl=61 time=43.6 ms --- bind.com ping statistics ---7 packets transmitted, 7 received, 0% packet loss, time 9416ms rtt min/avg/max/mdev = 40.092/44.482/46.971/2.274 ms root@ns0:/home/aaronh> ping6 ripe.net PING ripe.net(aquila.ripe.net) 56 data bytes 64 bytes from aquila.ripe.net: icmp\_seq=1 ttl=56 time=151 ms 64 bytes from aquila.ripe.net: icmp seq=2 ttl=56 time=151 ms 64 bytes from aquila.ripe.net: icmp seg=3 ttl=56 time=151 ms --- ripe.net ping statistics ---3 packets transmitted, 3 received, 0% packet loss, time 2001ms rtt min/avg/max/mdev = 151.486/151.610/151.700/0.330 ms root@ns0:/home/aaronh> traceroute6 arin.net traceroute to arin.net (2001:500:4:13::81) from 2607:f3a0:0:1002:230:48ff:fe42:59ea, 30 hops max, 16 byte pack ets 1 Vlan705.br02-200p-sfo.ipv6.unitedlayer.com (2607:f3a0:0:1002::2) 1.64 ms 0.31 ms 0.444 ms 2 g0-1-0.br01-eqx-ash.ipv6.unitedlayer.com (2607:f3a0:0:c::2) 70.646 ms 70.597 ms 70.554 ms equi6ix-ash.arin.net (2001:504:0:2:0:1:745:1) 71.954 ms 71.704 ms 71.91 ms 3 4 2001:500:4:10::12 (2001:500:4:10::12) 72.392 ms 72.363 ms 72.683 ms 2001:500:4:11::2 (2001:500:4:11::2) 75.807 ms 75.738 ms 75.55 ms 5 rootAnsA: /home/aaronh>



#### From the routers perspective:

br02-sf7-200p-sfo#ping 2607:F3A0:0:1002:230:48FF:FE42:59EA

Type escape sequence to abort. Sending 5, 100-byte ICMP Echos to 2607:F3A0:0:1002:230:48FF:FE42:59EA, timeout is 2 seconds: IIIII Success rate is 100 percent (5/5), round-trip min/avg/max = 0/1/8 ms br02-sf7-200p-sfo#sh ipv6 neighbors | in V1705 2607:F3A0:0:1002:230:48FF:FE42:59EA 0 0030.4842.59ea REACH V1705 FE80::230:48FF:FE42:59EA 1 0030.4842.59ea STALE V1705 br02-sf7-200p-sfo#

#### This will be the first connected IPv6 prefix:

```
br02-sf7-200p-sfo#sh bgp ipv6 u 2607:F3A0:0:1002::/64
BGP routing table entry for 2607:F3A0:0:1002::/64, version 1236
Paths: (2 available, best #1, table Global-IPv6-Table)
Advertised to update-groups:
    2
Local
    :: from 0.0.0.0 (209.237.224.252)
    Origin incomplete, metric 0, localpref 100, weight 32768, valid, sourced, best
    Community: 6:1
Local, (received & used)
    2607:F3A0::254 (metric 1) from 2607:F3A0::254 (209.237.224.254)
    Origin incomplete, metric 0, localpref 100, valid, internal
    Community: 6:1
br02-sf7-200p-sfo#
```



## **TESTING THE HOST**

If you have a web-browser on this machine, try <u>http://ripe.net</u>/ Look at the top right corner.

C Q Google	
	About RIPE NCC   Contact   Search   Sitemap
	Quick Links 🗘 💿
	Your IP Address is: 2607:fae0:1:1:226:8ff:fede:4ce6 ⑦ RIPE Database Search
es interested in wide	Advanced search



# A QUICK SLAAC NOTE

It is important to note that all hosts setup for autoconfig (default on all UNIX OS's and any other current OS) will receive an IPv6 address if they are connected to the same subnet. This means if your dev box is on the same subnet as production boxes, they too will autoconfig via SLAAC and receive a pubic IPv6 address.



## **TIME TO ADD NAMESERVICE**

### Add DNS

- + Reverse:
  - ×a.e.9.5.2.4.e.f.f.f.8.4.0.3.2.0.2.0.1 IN PTR ns0.ipv6
- + Forward:
  - × ns0 IN A 209.237.230.37
  - × ns0 IN AAAA 2607:f3a0:0:1002:230:48ff:fe42:59ea
- + rndc reload and test!



## ADDING DNS CONT.

#### Our first host on IPv6!

br02-sf7-200p-sfo#ping ns0

Type escape sequence to abort. Sending 5, 100-byte ICMP Echos to 2607:F3A0:0:1002:230:48FF:FE42:59EA, timeout is 2 seconds: !!!!! Success rate is 100 percent (5/5), round-trip min/avg/max = 0/1/8 ms br02-sf7-200p-sfo#



## **SECURITY NOTE**

- This machine is now globally accessible on the IPv6 Internet with no filters in place. It is listening on all ports daemons are running on.
- Everything connected to this VLAN or interface with autoconf enabled has an IPv6 address.
- Use show ipv6 neighbors to view configured hosts.
- If you have a security policy implemented for IPv4 you will need to implement the IPv6 version of that at this time.



## WHAT'S NEXT? MORE PEERING!

#### Reset 118 sessions on this page | Peers only | Customers only | Upstream only | Show Down Sessions | IPv6 Only | IPv4 (

	to sessions on ans page ( reets of	the second			a to solid .			
ASN	Company Name	Location	IP Address	AS-SET	Router			
42	Packet Clearing House	PAIX PAO	2001:504:d::35	AS-PCH	br01-paix-pao	001:504:0:2::7385:1		be01-eqx-ash
42	Packet Clearing House	Equinix ASH	2001:504:0:2::42:1	AS-PCH	br01-eqx-ash	001:504:0:1::7385:1 001:504:D::1D		be01-eqx-sjc
293	Energy Sciences Network	Equinix SJC	2001:504:0:1::293:1	AS-ESNET	br01-eqx-sjc	001:504:d::32		br01-paix-pao br01-paix-pao
293	Energy Sciences Network	PAIX PAO	2001:504:d::a	AS-ESNET	br01-paix-pao	001:504:13::1e		be01-1w-lax
293	Energy Sciences Network	Equinix ASH	2001:504:0:2::293:1	AS-ESNET	br01-eqx-ash	001:504:D::B1		be01-paix-pao
558	Net2EZ	ANY2 LAX	2001:504:13::48	AS-NET2EZ	br01-1w-lax	001:504:13::23		be01-1w-lax
1280	Internet Systems Consortium, Inc.	and the second	2001:504:0:1::1280:1	and the second second	br01-eqx-sjc	001:504:0:2::7784:1		be01-eqx-ash
1280	Internet Systems Consortium, Inc.		2001:504:D::12		br01-paix-pao	001:504:0:2::8001:1		be01-eqx-ash
1280	Internet Systems Consortium, Inc.		2001:504:D::1		br01-paix-pao	:607:F3A0:0:1A::2	A\$8038	be02-200p-sfo
2516	KDDI	PAIX PAO	2001:504:D::D		br01-paix-pao	001:504:13::46	AS-MICROSOFT	be01-1w-lax
3043	Internet Operating Services LLC	ANY2 LAX	2001:504:13::26		br01-1w-lax	001:504:13::61		be01-1w-lax
3043	Internet Operating Services LLC	Equinix ASH	2001:504:0:2::3043:1		br01-eqx-ash	001:504:13::2A		be01-1w-lax
3320	Deutsche Telekom	Equinix ASH	2001:504:0:2::3320:1	AS3320-AS-DTAG-V6	br01-eqx-ash	001:504:13::29		be01-1w-lax
3320	Deutsche Telekom	PAIX PAO	2001:504:D::39	AS3320-AS-DTAG-V6	br01-paix-pao	001:504:0:1::8121:1		be01-eqx-sjc
3856	Packet Clearing House	Equinix ASH	2001:504:0:2::3856:1	AS-PCH	br01-eqx-ash	001:504:0:2::8121:1 001:504:D::57		be01-eqx-ash
	Packet Clearing House	PAIX PAO	2001:504:d::f9	AS-PCH		001:504:0:2::8218:1	AS-NEOT	be01-paix-pao be01-eqx-ash
3856				02:15:11	br01-paix-pao	1001:504:d::5f	AS-NEOT	br01-paix-pao
4323	TWTelecom	Equinix ASH	2001:504:0:2::4323:1		br01-eqx-ash	001:504:d::60	AS-OTEL-SET	be01-paix-pao
4323	TWTelecom	Equinix LAX	2001:504:0:3::4323:1		br01-1w-lax	001:504:0:2::8781:1	AS-OTEL-SET	be01-eqx-ash
4323	TWTelecom	Equinix SJC	2001:504:0:1::4323:1		br01-eqx-sjc	001:504:0:2::8881:1	AS-VT-TRANSIT	br01-eqx-ash
4589	Easynet	Equinix ASH	2001:504:0:2::4589:1	AS-EASYNET	br01-eqx-ash	001:504:13::39	AS-RETN	be01-1w-lax
4589	Easynet	ANY2 LAX	2001:504:13::1d	AS-EASYNET	br01-1w-lax	001:504:0:2::9002:1	AS-RETN	be01-eqx-ash
4589	Easynet	Equinix SJC	2001:504:0:1::4589:1	AS-EASYNET	br01-eqx-sjc	001:504:D::AE		be01-paix-pao
4589	Easynet	PAIX PAO	2001:504:d::4a	AS-EASYNET	br01-paix-pao	001:504:13::33		be01-1w-lax
4648	Telecom New Zealand	PAIX PAO	2001:504:d::61		br01-paix-pao	001:504:13::40		be01-1w-lax
4648	Telecom New Zealand	Equinix LAX	2001:504:0:3::4648:1		br01-1w-lax	1001:504:d::30		be01-paix-pao
4657	StarHub SiX	PAIX PAO	2001:504:d::2c		br01-paix-pao	001:504::2:0:1:310:1	AS-YAHOO	br01-eqx-ash
4739	Internode Systems	Equinix LAX	2001:504:0:3::4739:1		br01-1w-lax	001:504::1:0:1:310:1	AS-YAHOO	be01-eqx-sje
4739	Internode Systems	Equinix SJC	2001:504:0:1::4739:1		br01-eqx-sjc	001:504:0:1:0:1:310:1	AS-YAHOO	be01-eqx-sjc
4739	Internode Systems	PAIX PAO	2001:504:d::4f		br01-paix-pao	001:504::2:0:1:745:1 001:504:13::1f	AS-TELLURIAN	br01-eqx-ash br01-1w-lax
4739	Internode Systems	ANY2 LAX	2001:504:13::13		br01-1w-lax	001:504::2:0:1:1666:1	AD-TELLURIAN	be01-eqx-ash
4826	Vocus Communications	Equinix SJC	2001:504:0:1::4826:1		br01-eqx-sjc	001:504:13::65		be01-1w-lax
4826	Vocus Communications	PAIX PAO	2001:504:d::86		br01-paix-pao	001:504::2:0:1:2989:1	AS-HIGHWINDS	be01-eqx-ash
4826	Vocus Communications	ANY2 LAX	2001:504:13::3B		br01-1w-lax	001:504::3:0:1:2989:1		be01-1w-lax
6939	Hurricane Electric, Inc.	ANY2 LAX	2001:504:13::1A		br01-1w-lax	001:504:d::4e	AS-HIGHWINDS	br01-paix-pao
6939	Hurricane Electric, Inc.	Equinix SJC	2001:504:0:1::6939:1		br01-eqx-sjc			
6939	Humicane Electric, Inc.	PAIX PAO	2001:504:D::10		br01-paix-pao			
1030								

Tuesday, October 20, 2009



## **MORE PEERING!**

br@1-paix-pao>sh bgp ipv6 u s

BGP router identifier 200.237.224.247, local AS number 23342 BGP table version is 8756433, main routing table version 8756433 2131 network entries using 300471 bytes of memory 9838 path entries using 747688 bytes of memory 201587/1627 BGP path/bestpath attribute entries using 28222180 bytes of memory 19 BGP rrinfo entries using 456 bytes of memory 93144 BGP AS-PATH entries using 2444746 bytes of memory 7280 BGP community entries using 573030 bytes of memory 10 BGP extended community entries using 1370 bytes of memory 10 BGP route-map cache entries using 0 bytes of memory 0 BGP filter-list cache entries using 0 bytes of memory 2255 received paths for inbound soft reconfiguration BGP activity 5188551/4888696 prefixes, 254129137/252934685 paths, scan interval 60 secs

Neighbor	v	AS	MsgRcvd	MseSent	TblVer	In0	Out0	Up/Down	State/PfxRcd
2001:504:D::1	à	1280	399077	394839	8756433	0		Gw6d	18
2001:504:D::A	4	293	575769	542651	8756433	ē		11w6d	3
2001:504:D::D	4	2516	333532	339818	8756433	ė		4w1d	21
2001:504:0::10	4		3364618	394918	8756433	e		29w8d	1985
2001:504:D::12	4	1280	236227	221549	0	0	0	28w1d	Active
2001:504:D::1D	4	7385	332415	366299	8756433	0	0	15w3d	4
2001:504:D::1F	4	15169	820665	776323	8756433	0	0	19w1d	13
2001:504:D::2C	4	4657	130779	129939	8756433	0	0	Jw5d	1
2001:504:D::2E	4	38861	168730	130140	8756433	0	0	Ewed	0
2001:504:D::30	4	9924	ė	θ	0	0	0	never	Active
2001:504:0::32	4	7473	819559	776594	8756433	θ	0	26w8d	17
2001:504:D::35	4	42	77171	76621	8756433	0	.0	7w4d	15
2001:504:D::38	4	33517	0	0	0	0	0	never	Active
2001:504:D::39	4	3320	332778	330434	8756433	0	0	11w6d	4
2001:504:D::4A	4	4589	370406	365592	8756433	0		Jw5d	11
2001:504:D::4C	4	12989	384346	336225	8756433	0		3d16h	37
2001:504:D::55	4	32354	397626	394915	8756433	θ	0	26w8d	1
2001:504:D::57	4	8121	4771087	4658258	8756433	θ	0	26w0d	1
2001:504:D::58	4	64597	363767	1021363	8756433	0	0	11w4d	0
2001:504:D::5F	4	8218	847623	776592	8756433	0		26+0d	22
2001:504:D::60	4	8781	289398	278229	8756433	0	0	1w6d	1
2001:504:D::61	4	4648	569986	524339	8756433	0	0	26w0d	2
2001:504:D::7D	4	18508	438849	1309564	8756433	θ	0	3d23h	2
2001:504:D::86	4	4826	217672	195710	8756433	0	0	3w5d	26
2001:504:D::AE	4	9264	797740	711140	8756433	0	0	26w0d	20
2001:504:D::81	4	7575	826209	776592	8756433	0		26w0d	20
2001:504:D::C1	4	26415	348411	346024	8756433	0		6d22h	1
2001:504:D::F9	4	3856	81003	96343	8756433	0	0	4w2d	0
2607:F3A8::66	4	23342	2997638	4784819	8756433	0	0	5w3d	1797
2607:F3A8::67	4	23342	3528416	4347757	8756433	θ	0	11w4d	1677
2607:F3A8::92	4	23342	694447	4345015	8756433	0	0	19w3d	6
2607:F3A0::95	4	23342	694335	4344947	8756433	0	0	19w3d	7
2607:F3A0::251	4	23342	1182836	4346399	8756433	÷	0	19w3d	13
2607:F3A0::252	4	23342	694373	4344932	8756433	0	0	19w3d	9
2607:F3A0::253	4	23342	3448942	4318983	8756433	0	0	19w3d	1833
2607:F3A0::254	4	23342	694395	4346011	8756433	0	θ	19w3d	12
br01-paix-pao>									

1176 BGP commu 9 BGP extended	comunity	entrie:	using 1	146 bytes	of		r	
8 BGP route-ma								
0 BGP filter-1				bytes of	et equ	ry.		
BGP using 6534					1.00			
4163 received MGP activity 1						i peti	s. scan	interval 60 secs
Neighbor		RigRowd	HsgSent	TolVer	TeQ.	Outq	Up/down	State/PfxRcd
2001:504:0:2::	4 42	77190	77171	622583			7w6d	15
2001:504:0:2::		111290	1111	6113993			/ ##83	**
	4 293	240320	232735	622503	٠		1w6d	3
2001:504:0:2::								
	4 26415	100292	100295	622503			7w3d	3
2001:504:0:2::	4 3043	93244	93647	622583			1+64	1
2001:504:0:2::		93244	all the l	642593			1863	•
	4 3329	113573	113593				2d91h	Active
2001:504:0:2::								
	4 3856	77004	77028	622503	٠		7w3d	•
2001:504:0:2::	4323:1 4 4323	241897	232910	622503			11=34	12
2001/504/0/2/1		141031	232910	6444343			119.90	
	4 4589	117148	116492	622583			2w2d	11
2001:584:0:2::								
		2594288	115958	622503	٠		3w2d	1984
2001:504:0:2::	4 7385:1	104488	115947	622503			11=3d	4
2001:504:0:2::		100400	111111	0112293			1.000	
	4 7784	241359	231859	622503			11=34	1
2001/504/0/2//								
	4 8091	231622	231846	622583	•		20:16:43	,
2001:504:0:2::	4 8121	115993	115947	622503			11w3d	1
2001:504:0:2::			and performent					
	4 8218	244207	232908	622503			11w3d	22
2001:584:0:2::								
	4 8781	•		•		•	never	Active
2001:504:0:2::	4 8881	233144	116472	622583			11+34	12
2001:504:0:2::		111144	110472	44.4993			110.00	**
	4 9002	248596	231851	622503	٠		9w6d	26
2001:504:0:2:0								
	4 10310	242563	231780	622503		•	7w8d	1
2001:504:0:2:0	4 10745	115266	115301	622583			14165	2
2001/504/0/2:0								
	4 11666	115961	115964	622593	٠		Juild	1
2001:504:0:2:0							A	
1001.004.0.2.0	4 12989	132116	116465	622593	•		3d18h	37
2001:504:0:2:0	4 15169:1	238925	231860	622503			11=34	11
Neighbor		Rightwo		TolVer			Up/Down	State/PfuRcd
2001/504/0/2/0								
	4 19989	•			٠		never	Active
2001:504:0:2:0			110400	******			5	1011
2001:504:0:2:0	4 19151	332187	116409	622503	٠		Sw3d	1811

Tuesday, October 20, 2009



## **MORE PEERING**

- It's IPv6 peering so today:
  - + Policies are more flexible
  - + Almost all networks have an open IPv6 peering policy
  - + Others will want to peer with you
  - + E-mail everyone regardless of IPv4 peering policy
  - + Watch the IX lists for new IPv6 peers

#### Today, every bit moved over IPv6 is FREE!



## WHERE ARE WE?

**Obtain an IPv6 allocation** My first IPv6 packets Dual stacking the backbone **OSPFv3** implementation **IPv6 iBGP implementation IPv6 eBGP implementation IPv6** peering Extending dual stack from the backbone IPv6 for your customers



## **TURN UP YOUR FIRST CUSTOMER**

- I have a customer picked, what now?
- You guessed it, back to router configs!



## V4->V6 ROUTE-MAPS

route-map Customer-In permit 10
description Prepend\_CU1
match ip address prefix-list Sanity
match community prependCU1
set local-preference 500
set as-path prepend last-as 1
set community 23342:418

route-map Customer-In permit 20
description Prepend\_CU2
match ip address prefix-list Sanity
match community prependCU2
set local-preference 500
set as-path prepend last-as 2
set community 23342:418

route-map Customer-In permit 30 description Prepend\_CU3 match ip address prefix-list Sanity match community prependCU3 set local-preference 500 set as-path prepend last-as 3 set community 23342:418 route-map Customer-In permit 40 description Prepend\_UL1 match ip address prefix-list Sanity match community prependUL1 set local-preference 500 set as-path prepend 23342 set community 23342:418

route-map Customer-In permit 50 description Prepend\_UL2 match ip address prefix-list Sanity match community prependUL2 set local-preference 500 set as-path prepend 23342 23342 set community 23342:418

route-map Customer-In permit 60 description Prepend\_UL3 match ip address prefix-list Sanity match community prependUL3 set local-preference 500 set as-path prepend 23342 23342 23342 set community 23342:418

route-map Customer-In permit 70 description No prepending match ip address prefix-list Sanity set local-preference 500 set community 23342:418



## V4 -> V6 ROUTE-MAPS

route-map Customer-In-v6 permit 10
description Prepend\_CU1
match ip address prefix-list Sanity-v6
match community prependCU1
set local-preference 500
set as-path prepend last-as 1
set community 23342:418

route-map Customer-In-v6 permit 20 description Prepend\_CU2 match ip address prefix-list Sanity-v6 match community prependCU2 set local-preference 500 set as-path prepend last-as 2 set community 23342:418

route-map Customer-In-v6 permit 30 description Prepend\_CU3 match ip address prefix-list Sanity-v6 match community prependCU3 set local-preference 500 set as-path prepend last-as 3 set community 23342:418 route-map Customer-In-v6 permit 40
description Prepend\_UL1
match ip address prefix-list Sanity-v6
match community prependUL1
set local-preference 500
set as-path prepend 23342
set community 23342:418

route-map Customer-In-v6 permit 50 description Prepend\_UL2 match ip address prefix-list Sanity-v6 match community prependUL2 set local-preference 500 set as-path prepend 23342 23342 set community 23342:418

route-map Customer-In-v6 permit 60 description Prepend\_UL3 match ip address prefix-list Sanity-v6 match community prependUL3 set local-preference 500 set as-path prepend 23342 23342 23342 set community 23342:418

route-map Customer-In-v6 permit 70
description No prepending
match ip address prefix-list Sanity-v6
set local-preference 500
set community 23342:418



## V4 -> V6 ROUTE-MAPS

route-map Customer-Out deny 10
match community BLACKHOLE no-export
!

route-map Customer-Out permit 20
match ip address prefix-list UL
set community none

route-map Customer-Out permit 30
match community ALL-CUSTOMERS ALL-PEERS ALL-TRANSIT

route-map Customer-Out-v6 deny 10
description ->BGP->Match Blackhole
match community BLACKHOLE NO-EXPORT

route-map Customer-Out-v6 permit 30
match community ALL-CUSTOMERS ALL-PEERS ALL-TRANSIT

route-map Customer-Out-v6 permit 40
match ipv6 address prefix-list UL



## V4 -> V6 PEER-GROUPS

neighbor	CUSTOMERFULL	peer-group
neighbor	CUSTOMERFULL	version 4
neighbor	CUSTOMERFULL	activate
neighbor	CUSTOMERFULL	send-community
neighbor	CUSTOMERFULL	soft-reconfiguration inbound
neighbor	CUSTOMERFULL	route-map Customer-In in
neighbor	CUSTOMERFULL	route-map Customer-Out out
neighbor	CUSTOMERFULL	maximum-prefix 2000

neighbor	CUSTOMERFULLv6	peer-group
neighbor	CUSTOMERFULLv6	activate
neighbor	CUSTOMERFULLv6	activate
neighbor	CUSTOMERFULLv6	send-community
neighbor	CUSTOMERFULLv6	soft-reconfiguration inbound
neighbor	CUSTOMERFULLv6	route-map Customer-In-v6 in
neighbor	CUSTOMERFULLv6	route-map Customer-Out-v6 out
neighbor	CUSTOMERFULLv6	maximum-prefix 100



## **IPV6 CUSTOMER TURN UP**

#### IPv4: conf t router bgp XXXXX neighbor x.x.x.x remote-as 8038 neighbor x.x.x.x description Customer-Bind neighbor x.x.x.x peer-group CUSTOMERFULL

#### IPv6:

conf t router bgp XXXXX neighbor 2607:F3A0:0:1F remote-as 8038 neighbor 2607:F3A0:0:1F description Customer-Bind neighbor 2607:F3A0:0:1F peer-group CUSTOMERFULLv6

br01-1w-lax#sh bgp ipv6 u s | be 1F::2 2607:F3A0:0:1F::2 4 8038 119098 325951 11423932 0 0 1w5d 2 br01-1w-lax#sh bgp ipv6 u ne 2607:F3A0:0:1F::2 route BGP table version is 11424013, local router ID is 209.237.224.253 Status codes: s suppressed, d damped, h history, \* valid, > best, i - internal, r RIB-failure, S Stale Origin codes: i - IGP, e - EGP, ? - incomplete Network Next Hop Metric LocPrf Weight Path \*> 2607:F3A0:BEEF::/48 2607:F3A0:0:1F::2 500 0 8038 i θ \*> 2607:FAE0::/32 2607:F3A0:0:1F::2 θ 500 0 8038 i Total number of prefixes 2 br01-1w-lax#sh bgp ipv6 u 2607:F3A0:BEEF::/48 BGP routing table entry for 2607:F3A0:BEEF::/48, version 11065134 Paths: (4 available, best #3, table Default) Advertised to update-groups: 1 2 3 4 6939 8038 2001:504:13::1A (FE80::212:F2FF:FE97:5901) from 2001:504:13::1A (216.218.252.178) Origin IGP, localpref 400, valid, external Community: 23342:117 6939 8038, (received-only) 2001:504:13::1A (FE80::212:F2FF:FE97:5901) from 2001:504:13::1A (216.218.252.178) Origin IGP, localpref 100, valid, external 8038 2607:F3A0:0:1F::2 (FE80::203:E3FF:FE03:1F1) from 2607:F3A0:0:1F::2 (207.7.159.26) Origin IGP, metric 0, localpref 500, valid, external, best Community: 23342:418 8038, (received-only) 2607:F3A0:0:1F::2 (FE80::203:E3FF:FE03:1F1) from 2607:F3A0:0:1F::2 (207.7.159.26) Origin IGP, metric 0, localpref 100, valid, external br01-1w-lax#



## **IPV6 CUSTOMER TURN UP CONT**

br01-1w-lax# br01-1w-lax#sh bgp ipv6 u ne 2607:F3A0:0:1F::2 ad BGP table version is 11424103, local router ID is 209.237.224.253 What are we Status codes: s suppressed, d damped, h history, \* valid, > best, i - internal, advertising? r RIB-failure, S Stale Origin codes: i - IGP, e - EGP, ? - incomplete Network Next Hop Metric LocPrf Weight Path \*> 2001::/32 2001:504:13::1A 1 400 0 6939 i \*> 2001:200::/32 2001:504:13::1A 400 0 6939 2500 i \*> 2001:200:A000::/35 2001:504:13::1A 400 0 6939 2497 4690 i \*> 2001:200:C000::/35 2001:504:13::1A 400 0 6939 2500 23634 i \*> 2001:200:E000::/35 2001:504:13::1A 400 0 6939 4635 7660 i \*> 2001:218::/32 2001:504:13::1A 400 0 6939 2914 i \*> 2001:220::/35 2001:504:13::1A 0 6939 2500 7660 9270 i 400 \*> 2001:220:806::/48 2001:504:13::1A 0 6939 4635 23911 24489 9270 9687 i 400 \*> 2001:220:2000::/35 2001:504:0:3:0:1:9151:1 466 0 19151 9304 4635 17579 7660 9270 38128 i A \*> 2001:220:4000::/34 2001:504:0:3:0:1:9151:1 0 19151 9304 4635 17579 7660 9270 38128 i 466 А \*> 2001:220:8000::/33 2001:504:0:3:0:1:9151:1 0 19151 9304 4635 17579 7660 9270 38128 i 400 A \*> 2001:238:700::/41 2001:504:13::1A 400 0 6939 3549 9505 i \*> 2001:240::/32 2001:504:13::1A 400 0 6939 2497 i \*> 2001:250::/32 2001:504:13::1A 400 0 6939 23911 4538 i \*> 2001:250:204::/48



## **OTHER WAYS TO DUAL STACK CUSTOMERS**

- Connected interface
  - + Colo customers
  - + Metro E
- Static routes
  - + no BGP
  - + Connected /64 + Static /64 -> /48
  - + Add route-map for redist static



## WHERE ARE WE?

**Obtain an IPv6 allocation** My first IPv6 packets Dual stacking the backbone **OSPFv3** implementation **IPv6 iBGP implementation IPv6 eBGP implementation** IPv6 peering Extending dual stack from the backbone IPv6 for your customers



# **NEXT STEPS**

- Address your security policy
- Get your operations staff to use IPv6
- Dual stack your NOC
- Get IPv6 objects in monitoring
- Dual stack your offices
- Start updating tools
- Work with all departments on education
- Get a test customer up and running
- Make a longer term plan from here..



# CONCLUSION

- Obtaining IPv6 space is easy
- IPv6 BGP multihoming works
- IPv6 generally well supported on routers
- Transit providers are not needed to implement IPv6
- Lots of IPv6 peers out there to connect with
- Dual stacking the backbone will not impact your edges until you are ready
- Implementation is not hard

## Config mostly intuitive and same as IPv4



## **QUESTIONS?**

Get IPv6 implemented today!